City of Alexandria, Virginia

A Draft Text Amendment to the Bonus Height provision of Section 7-700 of the Zoning Ordinance to allow bonus height to be utilized in zones with height limits of 45 feet or more

> April 12, 2022 Informational Meeting



BACKGROUND

ALEXANDRIA 2020 DEMOGRAPHIC ESTIMATES



Population and Housing from 2010 to 2020

- 2020 Population was 159,467, a 13.9% increase from 2010.
- Total Housing Units were 80,479, a 11.2% increase from 2010 with similar Occupancy Rates
- Average Household Size increased by .05 persons per household

Data Source: 2010 and 2020 Decennial Census

2020 Estimates on Income, Poverty, and Housing Cost Burden

- Median Household Income is \$102,227 (2020 \$) and Per Capita Income is \$64,835 (2020 \$)
- 9.4% of Individuals and 12.4% of Families with Children are in **Poverty**
- 33% of Renters spend more than 35% of their gross income on rent
- 18% of renters are acutely **housing cost burdened**, spending more than 50%

Data Source 2020 5-Year American Community Survey

2021 AFFORDABILITY TABLE Washington Metropolitan Area including Alexandria, VA



Table 1: 2021 Area Median Household Incomes for DC Metro Area

Income range	1-Person	2-Person	3-Person	4-	5-	<u>б</u> -
				Person	Person	Person
40% AMI	\$36,120	\$41,280	\$46,440	\$51,600	\$55,760	\$59,880
50% AMI	\$45,150	\$51,600	\$58,050	\$64,500	\$69,700	\$74,850
60% AMI	\$54,180	\$61,920	\$69,660	\$77,400	\$83,640	\$89,920
80% AMI	\$72,240	\$82,560	\$92,880	\$103,200	\$111,520	\$119,760
100% AMI	\$90,300	\$103,200	\$116,100	\$129,000	\$139,400	\$149,700

Source: HUD 2021

City Progress in Meeting Housing Goal



January 2014-December 2021

2000

1800

0

	CK.
222	\bigcirc
222	

HMP Goal: 2,000 UNITS WITH NEW AFFORDABILITY by 2025 "On track"

1600 -	 399	
1400 -	113	
1200 -		
1000 -		
800 -	10//	
600 -	1266	
400 -		
200 -	5	

+ City Council endorsed COG Regional Housing Initiative in March 2020 to expand Alexandria's housing production and preservation target by 2,250+ more affordable and workforce units by 2030

Gap

Development Pipeline

Under Construction

Completed

ZONING FOR HOUSING ADDED TO THE HOUSING MASTER PLAN HOUSING PROGRAM TOOLBOX



- Zoning for Housing as an Additional Tool.
- 2020 City Council endorsed the Metropolitan Washington Council of Government's Regional Housing Initiative.
- 75,000 units of additional housing in the region beyond current estimated 320,000 units between 2020 – 2030.
- Alexandria's target is approximately 200-300 new units above the 800 units (market and affordable) currently produced annually.
- Seventy-five percent to be affordable to low- and moderate income households hear activity and transit centers.

ZONING FOR HOUSING PROGRAM INITIATIVES



- Number of Zoning for Housing Initiatives divided into Phases over next several Fiscal Years
- Phase 1 (FY 2021-2022) Completed Initiatives:
 - Accessory Dwelling Unit Policy (Completed in 2021)
 - Co-living Policy (Completed in 2022)
 - Number of Practical Zoning Ordinance Updates (Completed since 2020)
- Phase I Pending Initiatives:
 - Auxiliary Dwellings in Commercial Zones Zoning Text Amendment
 - Bonus Height Zoning Text Amendment
- Future Phases (Phase II FY 2023) and (Phase III FY 2024-2025)
 - Staff will bring a draft Prioritization Plan to Planning Commission and City Council by the end of FY 2022

Section 7-703B Bonus Density Text Amendment



7-703B proposed change is to amend section

7-703(B) to allow bonus height of 25 feet to be utilized in zones with 45 foot maximum height limits and above. The 25 ft allowable increase would stay the same.

 Existing text states zones with 50 foot maximum height limits.

UTILITY OF DRAFT TEXT AMENDMENT

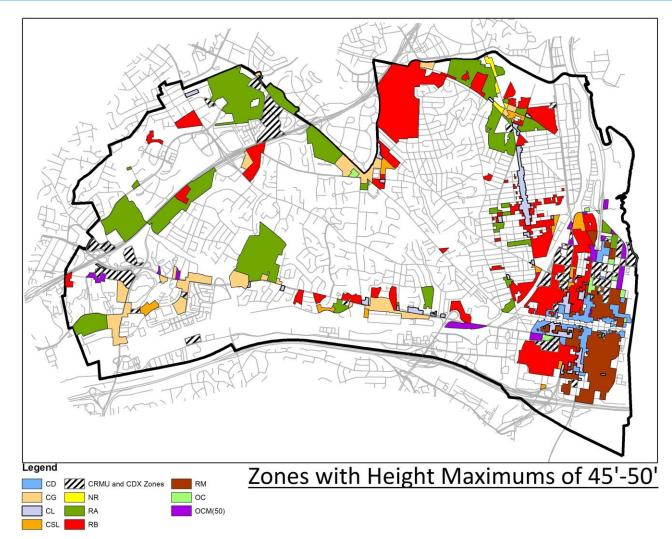


- Alexandria Zones with Height Limits of 45 Feet
- Utility of this proposed Zoning Text Amendment may not be viable in all such Zones due to:
 - Use Restrictions
 - Bulk Regulations
- Where there is potential applicability consideration to:
 - Overall Neighborhood Character
 - Architectural and Design Features
- Special Use Permit public review and hearing process

HEIGHT LIMITS

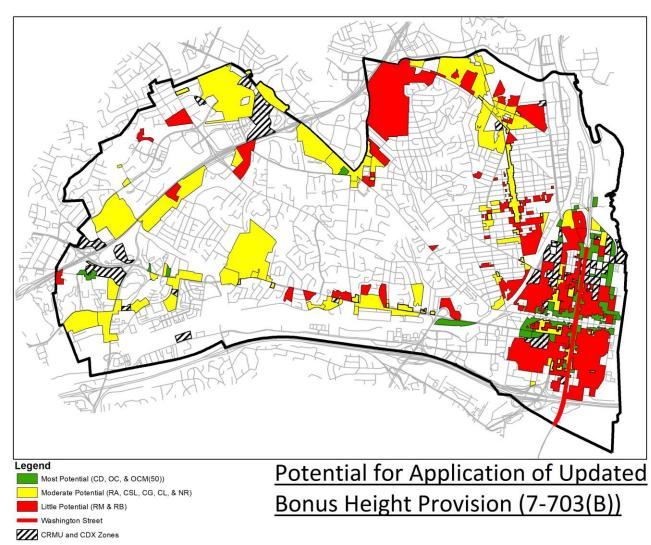


MAP OF RELEVANT ZONES





Likelihood of Use



DESIGN SCALE AND CONTEXT













ALEXANDRIA, VA





ALEXANDRIA, VA







MOUNT PLEASANT - WASHINGTON, DC







MOUNT PLEASANT - WASHINGTON, DC

INAPPROPRIATE STYLISTIC RELATIONSHIPS



COLUMBIA HEIGHTS - WASHINGTON , DC

ALEXANDRIA, VA







MOUNT PLEASANT - WASHINGTON, DC







COLUMBIA HEIGHTS – WASHINGTON, DC







DUPONT CIRCLE and COLUMBIA HEIGHTS – WASHINGTON, DC



3 ST + 1 ST SET BACK 33' / 44' MAX. HEIGHT





4 ST + 1 ST SET BACK 44' / 55' MAX. HEIGHT



5 ST + 1 ST SET BACK 55' / 66' MAX. HEIGHT






GRALER TA

3 ST + 1 ST SET BACK 33' / 44' MAX. HEIGHT



BRADDOCK NEIGHBORHOOD





4 ST + 1 ST SET BACK 44' / 55' MAX. HEIGHT



BRADDOCK NEIGHBORHOOD






5 ST + 1 ST SET BACK 55' / 66' MAX. HEIGHT









COMMUNITY OUTREACH - DRAFT BONUS HEIGHT AMENDMENT



COMMUNITY ENGAGEMENT

- THROUGH TARGETED MEETINGS AND ILLUSTRATIVE GRAPHICS IN APRIL 2022:
 - Tuesday, April 12, Virtual Community Information Meeting
 - Wednesday, April 13, Alexandria Housing Affordability Advisory Committee Meeting: 7:00 – 9:00 PM, City Hall, 301 King Street – Hybrid Registration Link https://zoom.us/webinar/register/WN_IFwh_hD9RLKIYBiDnk6xzA
 - Wednesday, April 20, NAIOP MEETING
 - 8:30 10:00 AM
 - Virtual More Information to be Announced
 - Planning Commission Briefings
 - City Council Briefings
 - Public Hearings Anticipated May 2022

QUESTIONS

Nancy Williams – <u>Nancy.Williams@alexandriava.gov</u> Department of Planning & Zoning – 703-746-4666 Project Website – <u>https://www.alexandriava.gov/zoning/bonus-density-and-height</u>