













ALEXANDRIA'S HOUSING NEEDS

Helen McIlvaine, Housing Director March 20, 2023

IMPORTANCE OF HOUSING AFFORDABILITY AND OPPORTUNITY

Stable, safe, diverse and affordable housing helps Alexandria families, workers, and seniors meet their housing needs without sacrificing other priorities, such as groceries, healthcare, childcare and education.

Stable, safe, diverse and affordable housing creates the foundation necessary for children to thrive in school.

Stable, safe, diverse and affordable housing helps reduce intergenerational poverty and increase economic mobility.

Stable, safe, diverse and affordable housing creates opportunities for first-time homeownership and wealth generation.

Stable, safe, diverse and affordable housing supports economic vitality and competitiveness as businesses decide to remain, expand and/or locate in the City.



Having an **affordable home** ensures a household pays no more than approximately **30%** of its income (before taxes) on housing costs, such as rent/mortgage, utilities, property taxes, and insurance.

HOUSING MASTER PLAN

Housing Master Plan

Housing for All

- Housing options at all incomes, life stages, and abilities
 - ✓ Healthy and safe
 - ✓ Energy efficient
 - ✓ Accessible
- Citywide distribution of affordable units to foster racial, social and cultural diversity and mixedincome communities
- Emphasis on opportunities in neighborhoods with strong access to transit, jobs, and services



Housing Master Plan

2014-2022 Progress

Goal: 2,000 UNITS WITH NEW AFFORDABILITY by 2025

Achieved with pipeline projects!





White (alone)

Black or African American (alone)

Hispanic or Latino

Two or



43% of our households are oneperson households



37%+ of our workforce is employed in service-related industries



31%+ of our residents (5+ years) speak a language other than English at home



25%+ of our residents are foreign born



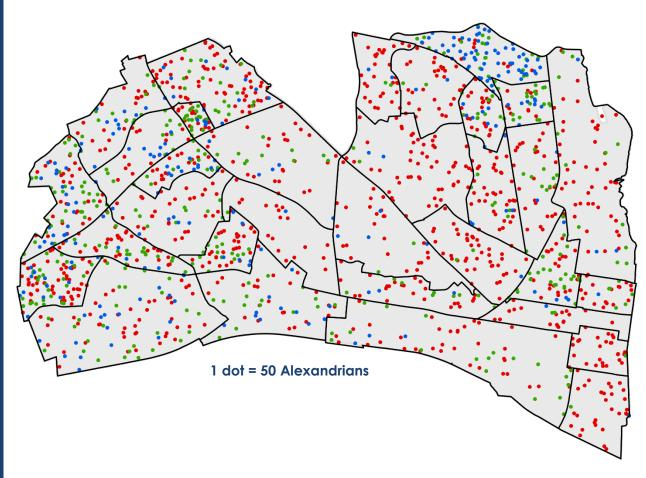
20% of our households have a member 65+



20% of our households have children under 18

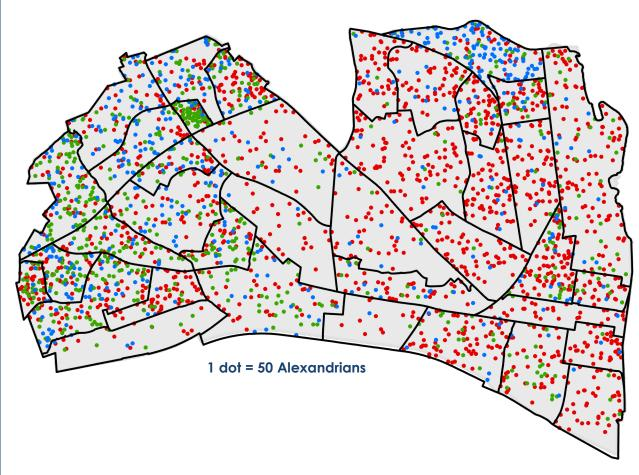
Our DIVERSITY BY THE NUMBERS

OUT DIVERSITY BY THE NUMBERS



- Hispanic (All races)
- Non-HispanicBlack
- Non-Hispanic White

OUT DIVERSITY BY THE NUMBERS

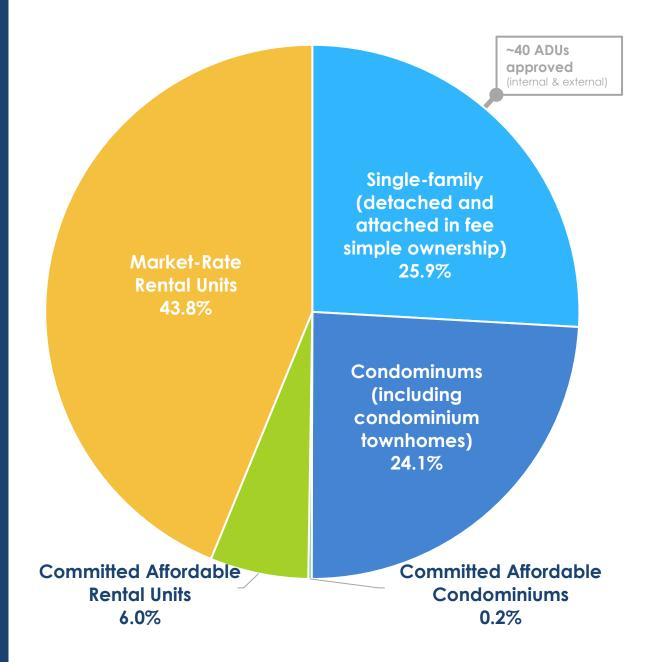


Hispanic (All races)

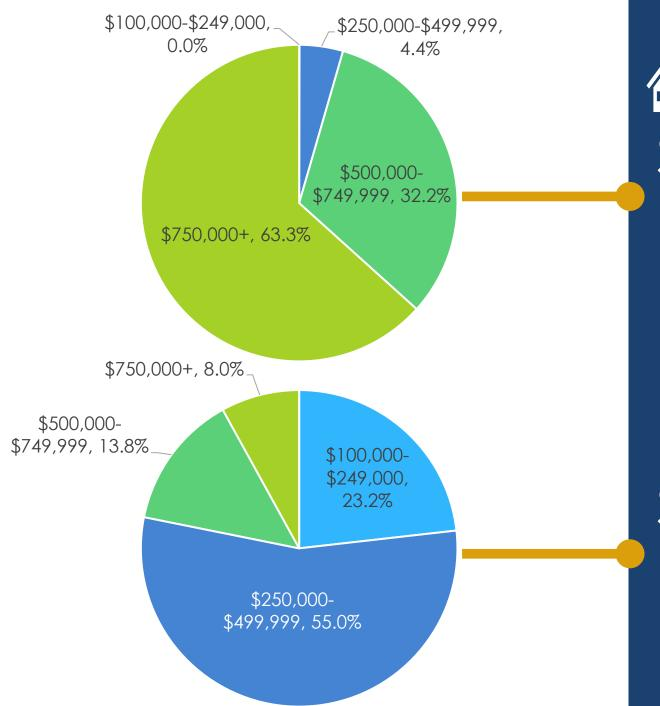
Non-HispanicBlack

Non-HispanicWhite

Our HOUSING BY THE NUMBERS



Source: Office of Real Estate Assessment, February 2023; Office of Housing, March 2023



\$940,375

AVERAGE SINGLE-FAMILY ASSESSED VALUE

開開 開開 \$407,616

AVERAGE CONDOMINIUM ASSESSED VALUE


+ CONDOMINIUM FEES

Source: Office of Real Estate Assessment, February 2023

















2022 AVERAGE 1-**BEDROOM MARKET RENT + UTILITIES**

~\$2,413

2022 AVERAGE 2-BEDROOM MARKET RENT + UTILITIES

Source: Office of Housing,







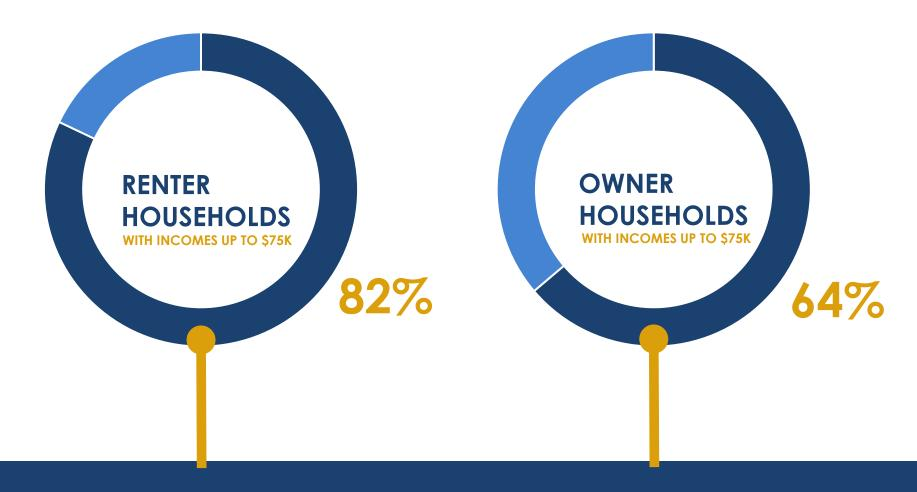




Source: Office of Housing, March 2023

not yet under construction.

HOUSING VULNERABILITY



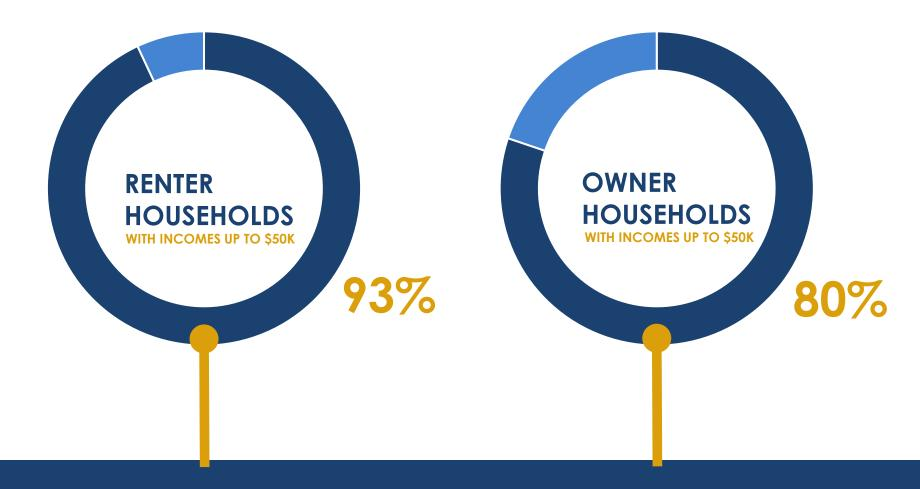
~15,500

HOUSING COST BURDENED RENTER HOUSEHOLDS WITH INCOMES UP TO \$75K

~3,500

HOUSING COST BURDENED OWNER HOUSEHOLDS WITH INCOMES UP TO \$75K

Source: ACS, 5-Year Estimates 2017-2021



~10,500

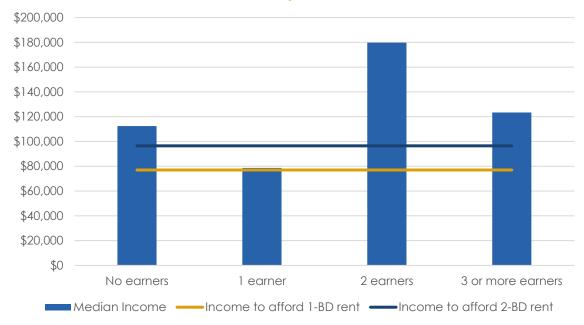
HOUSING COST BURDENED RENTER HOUSEHOLDS WITH INCOMES UP TO \$50K

~2,200

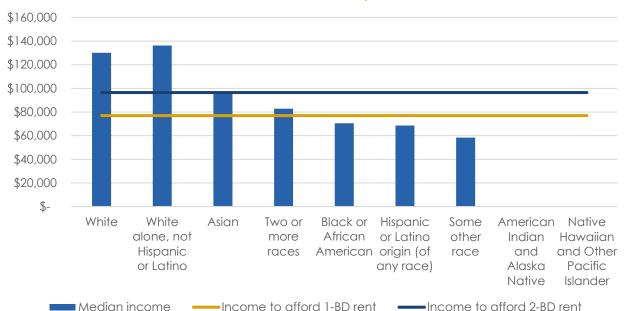
HOUSING COST BURDENED OWNER HOUSEHOLDS WITH INCOMES UP TO \$50K

Source: ACS, 5-Year Estimates 2017-2021

Median Income by Number of Earners



Median Income by Race



~\$77,000

INCOME NEEDED TO AFFORD AVERAGE 1 BEDROOM RENT + UTILITIES

~\$96,500

INCOME NEEDED TO AFFORD AVERAGE 2 BEDROOM RENT + UTILITIES

Source: City of Alexandria, 2017-2021 ACS 5-Year Estimates; Office of Housing; CoStar

Typical Average Hourly Wages:

Fast Food Cook: \$14.86

Housekeeper: \$15.51

City Lifeguard: \$17.41 (2022)

ALDI Hourly Employee (starting): \$18.00 (2022)

Tour and Travel Guides: \$18.28

Bank Teller: \$19.24

Pharmacy Technician: \$19.67

ACPS Administrative Assistant I: \$20.08 (Grade 18)

ACPS School Nutrition Manager II: \$21.77 (Step 1)

ACPS Bus Driver: \$22.18 (Grade 3)

Veterinary Technician: \$22.72

City Librarian 1 (min starting): \$23.84 (2022)

Heating and Air Mechanics and Installers: \$30.81

City Senior Therapist (starting): \$31.95 (2022)

Interior Designer: \$33.68

Paralegals and Legal Assistants: \$35.90

Electrical Power-Line Installers and Repairers: \$36.29

Graphic Designers: \$36.94

Dental Hygienist: \$42.70

Civil Engineer: \$48.14

Construction Manager: \$56.50

Sources: Bureau of Labor Statistics, 2021 Occupational Employment Statistics (https://data.bls.gov/oes); City of Alexandria Public Schools 2022-2023 Salary Scales; City of Alexandria Job, ACPS, and Library Opportunities webpage August 18, 2022); City of Alexandria 2022 Market Rent Survey; Wage: ((average rent/.3)*12months)/2,080 work hours per year

Typical Average Hourly Wages:

Fast Food Cook: \$14.86

Housekeeper: \$15.51

City Lifeguard: \$17.41 (2022)

ALDI Hourly Employee (starting): \$18.00 (2022)

Tour and Travel Guides: \$18.28

Bank Teller: \$19.24

Pharmacy Technician: \$19.67

ACPS Administrative Assistant I: \$20.08 (Grade 18)

ACPS School Nutrition Manager II: \$21.77 (Step 1)

ACPS Bus Driver: \$22.18 (Grade 3)

Veterinary Technician: \$22.72

City Librarian 1 (min starting): \$23.84 (2022)

Heating and Air Mechanics and Installers: \$30.81

City Senior Therapist (starting): \$31.95 (2022)

Interior Designer: \$33.68

Paralegals and Legal Assistants: \$35.90

Electrical Power-Line Installers and Repairers: \$36.29

Graphic Designers: \$36.94

Dental Hygienist: \$42.70

Civil Engineer: \$48.14

Construction Manager: \$56.50

\$36.92/hr

(~\$77,000/yr)

Approximate hourly wage needed in 2022 to rent an average 1-bedroom apartment in the City, including utilities (rent and utilities assumed to equal 30% of gross income)

Sources: Bureau of Labor Statistics, 2021 Occupational Employment Statistics (https://data.bls.gov/oes); City of Alexandria Public Schools 2022-2023 Salary Scales; City of Alexandria Job, ACPS, and Library Opportunities webpage August 18, 2022); City of Alexandria 2022 Market Rent Survey; Wage: ((average rent/.3)*12months)/2,080 work hours per year

SUMMONS FOR UNLAWFUL DETAINER FILED JANUARY 1-MARCH 12, 2023

WRITS OF EVICTION ISSUED

JANUARY 1-MARCH 12, 2023

376%

increase from previous year; **COVID-19 eviction** moratorium lifted July 1, 2022

Addressing Housing Need

2013 Housing Master Plan: roadmap through 2025 for affordable housing policy and investment

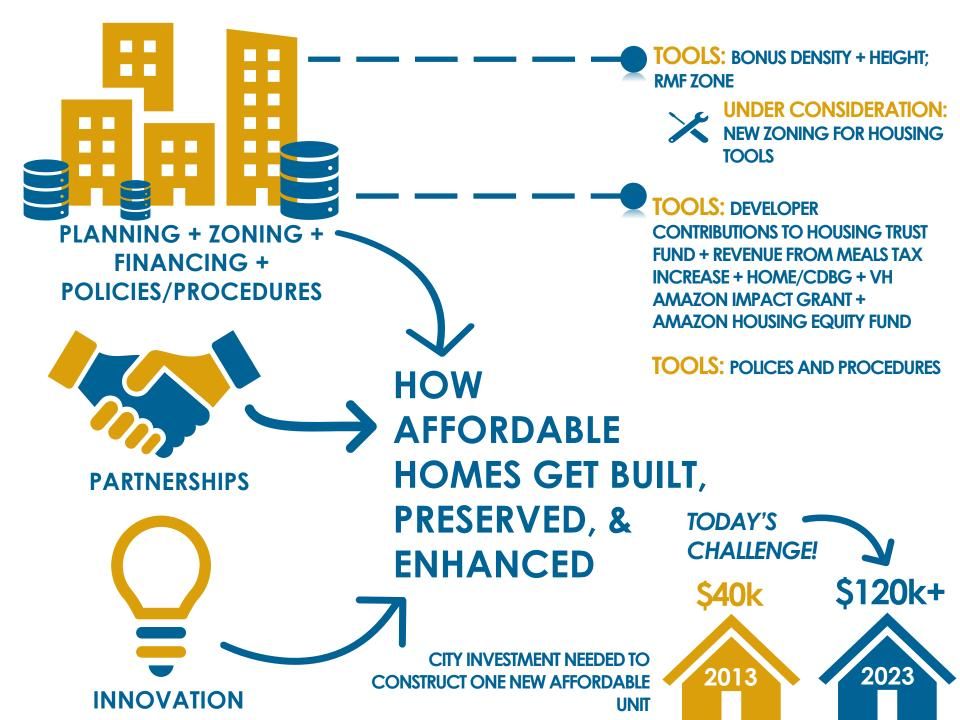
- Dedicated funding, non-City resources, public-private partnerships
- Enhanced affordable housing contribution policies
- Land use, zoning (RMF, ADUs, co-living), citywide plans
- Deeply affordable housing
- Collaboration with partners (nonprofits and ARHA)

2024/25 Housing Master Plan Update:

centered in equity to address past and explore new tools

- Emerging land use trends
- Deeply affordable housing and economic mobility
- New homeownership models
- Strengthening condominium communities through governance training and tools to address deferred maintenance
- Enhanced legislative authority, including tenant protections
- Senior housing + care

REFERENCE information



Housing Links

- Sign up for <u>eNews</u> (select "Affordable Housing" option)
- Housing Publications: <u>alexandriava.gov/housing/housing-publications-reports-and-videos</u>
- Renter Resources: <u>alexandriava.gov/housing-services/renter-resources</u>
- Homeowner Resources: <u>alexandriava.gov/housing-services/homeowner-resources</u>
- Homebuyer Resources: <u>alexandriava.gov/housing-services/homebuyer-resources</u>
- Housing Boards and Committees (AHAAC & LTRB): <u>alexandriava.gov/housing/housing-boards-and-committees</u>
- Track our progress on the Housing Opportunities Indicator <u>Dashboard</u>

Affordability Defined

2022 Area Median Income	1-Person Household	4-Person Household
20% AMI and below	Up to \$19,940	Up to \$28,460
30% AMI	\$29,900	\$42,700
40% AMI	\$39,880	\$56,920
50% AMI	\$49,850	\$71,150
60% AMI	\$59,820	\$85,380
MATH 80% AMI	\$79,760	\$113,840
100% AMI	\$99,700	\$142,300



New median income data is available each spring!

COMMITTED AFFORDABLE RENTALS

COMMITTED
AFFORDABLE
HOMEOWNERSHIP

Sources: 2022 HUD Income Limits for 30% and 50% AMI for Washington-Arlington-Alexandria, DC-VA-MD HUD Metro Fair Market Rent Area); FY 2022 Multifamily Tax Subsidy Project Income Limits for 60% AMI; and Office of Housing for 40% AMI and Mathematical 80% AMI

Notes for Committed Affordable Rental Map

- Set-aside units are defined as committed affordable units secured through the development process, typically for 40 years, in market-rate projects.
- Privately-owned assisted units have received some form of local, state, and/or federal support; these units may be located in mixed-income communities (e.g. Foxchase and the Heritage at Old Town).
- Some projects exclusively serve seniors (e.g. Beasley Square and the Claridge House).
- Resolution 2876 units are units that fulfill a joint commitment by the Alexandria Redevelopment and Housing Authority and the City to preserve 1,150 affordable units; these units include the city's public housing units.
- Supportive housing units are not reflected.
- Units approved through Coordinated Development Districts without associated individual development special use permit approvals are also not reflected.