## Accountable, Effective & Well-Managed Government



Functional Area All Funds Budget - \$164,064,450					
Department	All Funds Departmental Budget				
Office of the City Attorney	\$4,455,086				
City Clerk and Clerk of Council	\$509,497				
City Council	\$717,149				
City Manager's Office	\$6,083,214				
Office of Communications & Community Engagement	\$2,430,283				
Finance Department	\$15,673,016				
Department of General Services	\$15,186,881				
Human Resources	\$5,811,240				
Office of the Independent Policing Auditor	\$653,618				
Information Technology Services (ITS)	\$17,334,097				
Office of Internal Audit	\$467,900				
Office of Management and Budget (OMB)	\$1,734,373				
Non-Departmental (City Memberships, Insurance, Debt Service, Cash Capital, Employee Compensation, Contingent Reserves, Response to Emergencies)	\$89,979,398				
Office of Performance Analytics (OPA)	\$901,799				
Office of Voter Registration & Elections	\$2,126,899				



The Office of the City Attorney provides litigation services to enforce and defend city laws, agreements and regulations and to support petitions to protect children and adults in need of court ordered protection; processes Freedom of Information Act requests; drafts contracts, agreements, memorandums of understanding and ordinances; and provides general legal advice to City Council, boards and commissions and all city departments.

#### **Department Contact Info**

703.746.3750

www.alexandriava.gov/cityattorney/

#### **Department Head**

Cheran Ivery



### **EXPENDITURE SUMMARY**

Actual   Approved   Proposed   2024     Expenditures By Character   ************************************	nange % Ch - 2025 2024 - 305,296	Ŭ
Personnel   \$3,370,956   \$3,310,188   \$3,615,484   \$3     Non-Personnel   \$1,222,851   \$839,602   \$839,602     Total   \$4,593,807   \$4,149,790   \$4,455,086   \$3     Expenditures by Fund   \$3,370,956   \$3,310,188   \$3,615,484   \$3	305,296	9.2%
Non-Personnel   \$1,222,851   \$839,602   \$839,602     Total   \$4,593,807   \$4,149,790   \$4,455,086   \$3     Expenditures by Fund   \$4,593,807   \$4,149,790   \$4,455,086   \$3	305,296	9.2%
Total   \$4,593,807   \$4,149,790   \$4,455,086   \$3     Expenditures by Fund		
Expenditures by Fund	\$0	0.0%
	305,296	7.4%
General Fund \$4,593,807 \$4,149,790 \$4,455,086 \$.	305,296	7.4%
Total \$4,593,807 \$4,149,790 \$4,455,086 \$3	305,296	7.4%
Total Department FTEs20.0021.0021.00	0.00	0.0%

### FISCAL YEAR HIGHLIGHTS

• Personnel expenditures increases are driven by standard step and benefit rate adjustments, a total pay scale increase of 2.0% for non-collectively bargained City employees, career ladder promotions, and the reclassification of one Legal Secretary II position to a Law Clerk I.



### DEPARTMENT CHANGES TO CITY SERVICES

Adjustments	FTE	Amount
TOTAL FY 2024 APPROVED ALL FUNDS BUDGET	21.00	\$4,149,790
All Programs		
Current services adjustments reflect the change in cost of continuing the current level of service into the next fiscal year, including regular increases and/or decreases in salaries & benefits, contracts, and materials. Personnel expenditures increases are driven by standard step and benefit rate adjustments, a total pay scale increase of 2.0% for non-collectively bargained City employees, career ladder promotions, and the reclassification of one Legal Secretary II position to a Law Clerk I.	0.00	\$305,296
TOTAL FY 2025 PROPOSED ALL FUNDS BUDGET	21.00	\$4,455,086



### PERFORMANCE INDICATORS

#### **Department Key Indicators**

All data is reported by the department. Blue arrows indicate improvement, red arrows indicate a need for improvement, gray arrows are neutral, and N/A does not indicate a trend. The dashed line is the target selected by the department.

	Most Recent	Change from Last		Annua	l Trend	
Number of City initiated cases litigated to enforce City laws, agreements and regulations, or recover damages	45		35 FY21	84 FY22	45 FY23	
Number of cases litigated to defend City laws, actions, or decisions	9		23 FY21	14 FY22	9 FY23	
Number of documents and ordinances drafted or reviewed	535		368 FY21	461 FY22	535 FY23	
Number of Freedom of Information Act requests	1,640		1,634 FY21	1,620 FY22	1,640 FY23	
Average number of days to respond to Freedom of Information Act (FOIA) requests	6.69		5.18 FY21	5.77 FY22	6.69 FY23	5.00
Number of parking adjudication requests	1,287		1,948  FY21	1,161 FY22	1,287 FY23	1,000



### SERVICES PROVIDED BY DEPARTMENT

Service	Description
Transactions	Ensure compliance with appropriate federal, state and city provisions
Legal Counsel	Provide legal direction and support to city departments.
Litigation	Represent the City in litigation to enforce and defend city laws, regulations and agreements.
Special Projects	Provide Parking Adjudication and Freedom of Information Act requests.



The City Clerk is appointed by Council and serves as its secretary. The City Clerk prepares and distributes the docket for Council meetings and keeps minutes. The City Clerk keeps a record of the proceedings of meetings of Council and keeps a record of all approved ordinances and resolutions and reports presented to Council for consideration. All of these records are public records and open to inspection. The Office of the City Clerk is responsible for the production and distribution of dockets and supporting materials for Council meetings.

#### **Department Contact Info**

703.746.4550

www.alexandriava.gov/CityClerk

#### **Department Head**

**Gloria Sitton** 



### **EXPENDITURE SUMMARY**

	FY 2023 Actual	FY 2024 Approved	FY 2025 Proposed	\$ Change 2024 - 2025	% Change 2024 - 2025
Expenditures By Character					
Personnel	\$372,129	\$405,557	\$430,190	\$24,633	6.1%
Non-Personnel	\$95,549	\$84,061	\$79,307	(\$4,754)	-5.7%
Total	\$467,678	\$489,618	\$509,497	\$19,879	4.1%
Expenditures by Fund					
General Fund	\$467,678	\$489,618	\$509,497	\$19,879	4.1%
Total	\$467,678	\$489,618	\$509,497	\$19,879	4.1%
Total Department FTEs	3.00	3.00	3.00	0.00	0.0%

### FISCAL YEAR HIGHLIGHTS

- Personnel expenditure increases are driven by standard step and benefit rate adjustments and a total pay scale increase of 2.0% for non-collectively bargained City employees. These personnel expenditure increases are partially offset by an increased City-wide vacancy savings factor for FY 2025.
- Non-personnel decreases are due to efficiency savings identified through the elimination of the film reader maintenance contract.



### DEPARTMENT CHANGES TO CITY SERVICES

Adjustments	FTE	Amount
TOTAL FY 2024 APPROVED ALL FUNDS BUDGET	3.00	\$489,618
All Programs Current services adjustments reflect the change in cost of continuing the current level of service into the next fiscal year, including regular increases and/or decreases in salaries & benefits, contracts, and materials. Personnel increases include a total pay scale increase of 2.0% for non-collectively bargained City employees, which is offset by the application of an increased City-wide vacancy savings factor for FY 2025.	0.00	\$24,633
<b>City Clerk and Clerk of Council</b> Reduction in other equipment and support maintenance through the elimination of the maintenance contract for the microfilm reader. This represents a department efficiency savings.	0.00	(\$4,754)
TOTAL FY 2025 PROPOSED ALL FUNDS BUDGET	3.00	\$509,497



### SERVICES PROVIDED BY DEPARTMENT

Service	Description
Docket Preparation & Distribution	Prepare and distribute items for Council consideration to members of Council and the public (manually and electronically) and to notify the public of items scheduled for before Council in accordance with state and local laws
Council Support	Provide reception, research, general office support and budget administration services in order to support Council's effective operation.
Meeting Support & Documentation	Maintain a permanent record of official City Council actions in a prompt and accurate manner.
Boards & Commission Support	Process City boards and commission applications, oaths and to manage, advertise and fill vacancies on boards and commissions.



The Alexandria City Council is composed of a Mayor and six Council members who are elected at-large for three-year terms. The Mayor, who is chosen on a separate ballot, presides over meetings of the Council and serves as the ceremonial head of government. Council members traditionally choose the person receiving the most votes in the election to serve as Vice Mayor. The Council's functions include, but are not limited to: reviewing and approving the annual budget; establishing long and short-term objectives and priorities for the City; establishing tax rates and borrowing funds; passing ordinances and resolutions; responding to constituent needs and complaints; and representing the community.

#### **Department Contact Info**

703.746.4550

www.alexandriava.gov/Council

#### **City Mayor**

Justin Wilson



### **EXPENDITURE SUMMARY**

	FY 2023	FY 2024	FY 2025	\$ Change	% Change
	Actual	Approved	Proposed	2024 - 2025	2024 - 2025
Expenditures By Character					
Personnel	\$566,919	\$626,911	\$609,283	(\$17,628)	-2.8%
Non-Personnel	\$68,567	\$147,866	\$107,866	(\$40,000)	-27.1%
Total	\$635,486	\$774,777	\$717,149	(\$57,628)	-7.4%
Expenditures by Fund					
General Fund	635,486	774,777	717,149	(\$57,628)	-7.4%
Total	\$635,486	\$774,777	\$717,149	(\$57,628)	-7.4%
Total Department FTEs	1.00	1.00	1.00	0.00	0.0%

### FISCAL YEAR HIGHLIGHTS

- Personnel expenditures decreases are driven by standard step and benefit rate adjustments and a total pay scale increase of 2.0% for non-collectively bargained City employees. Personnel expenditures are partially offset by an increased City-wide vacancy savings factor for FY 2025.
- Non-personnel decrease due to one time funding of \$40,000 for technology and language translation services. Services for language and translation efforts being centralized within the Office of Communication & Community Engagement.
- Funding is included in the Non-Departmental account for compensation increase for the elected body to better align with our regional comparators



### DEPARTMENT CHANGES TO CITY SERVICES

Adjustments	FTE	Amount
TOTAL FY 2024 APPROVED ALL FUNDS BUDGET	1.00	\$774,477
All Programs		
Current services adjustments reflect the change in cost of continuing the current level of service into the next fiscal year, including regular increases and/or decreases in salaries & benefits, contracts, and materials. Personnel include a total pay scale adjustment of 2.0% for non-collectively bargained City employees, which is offset by the application of an increased City-wide vacancy savings factor for FY 2025, and the implementation of previously approved collective bargaining agreements for employees within those groups.	0.00	(\$57,328)
TOTAL FY 2025 PROPOSED ALL FUNDS BUDGET	1.00	\$717,149



### SERVICES PROVIDED BY DEPARTMENT

Service	Description
ty Council	The Council's functions include, but are not limited to: reviewing and approving the annual budget; establishing long and short-term objectives and priorities for the City; establishing tax rates and borrowing funds; passing ordinances and resolutions; responding to constituent needs and complaints; and representing the community.



The Alexandria City Manager is appointed by the City Council to be the chief executive officer of the City. The City Manager carries out the policy directives of the City Council and manages the daily operations of City government. The City Manager oversees the preparation of the annual operating budget, and 10-year Capital Improvement Program and periodic financial and administrative reports as may be required for submission to the City Council. The City Manager is responsible for proposing a detailed annual City Government operating budget amount to Council, which includes an Alexandria Public Schools operating transfer.

The City Manager appoints all heads of departments and employees of the City, except those in elected, judicial, Alexandria City Public Schools, Alexandria Health Department, Alexandria Redevelopment and Housing Authority, Alex Renew, DASH, and Libraries positions, City Attorney's Office, and the Office of City Clerk/Clerk of Council. The City Manager's Office includes four Deputy City Managers, who oversee City departments on a day-to-day basis as well as serve as liaisons to other departments and agencies that do not report to the City Manager. The City Manager's Office also includes the City's Race and Social Equity Office, the Climate Action Office, and labor relations, public/private partnerships, and legislative functions for the City.

#### **Department Contact Info**

703.746.4300

www.alexandriava.gov/CityManager

#### **Department Head**

James F. Parajon



### **EXPENDITURE SUMMARY**

	FY 2023	FY 2024	FY 2025	\$ Change	% Change
	Actual	Approved	Proposed	2024 - 2025	2024 - 2025
Expenditures By Character					
Personnel	\$3,472,429	\$4,135,840	\$4,606,236	\$470 <i>,</i> 396	11.4%
Non-Personnel	\$607,506	\$2,038,428	\$1,476,978	(\$561,450)	-27.5%
Total	\$4,079,935	\$6,174,268	\$6,083,214	(\$91,054)	-1.5%
Expenditures by Fund					
General Fund	4,079,935	6,174,268	6,083,214	(\$91 <i>,</i> 054)	-1.5%
Total	\$4,079,935	\$6,174,268	\$6,083,214	(\$91,054)	-1.5%
Total Department FTEs	14.00	23.00	24.00	1.00	4.3%

### FISCAL YEAR HIGHLIGHTS

- Personnel expenditures include the addition of one Administrative Services Manager position during FY 2024, standard step and benefit rate adjustments, and a total pay scale increase of 2.0% for non-collectively bargained City employees.
- Non-Personnel expenditures decrease mainly due to the removal of the one-time funding provided in FY 2024 for small businesses, a reduction in consulting services funding, and the transfer of funds from non-personnel to fund Climate Action Office personnel.



### DEPARTMENT CHANGES TO CITY SERVICES

Adjustments	FTE	Amount
TOTAL FY 2024 APPROVED ALL FUNDS BUDGET	23.00	\$6,174,268
All Programs		
Current services adjustments reflect the change in cost of continuing the current level of service into the next fiscal year, including regular increases and/or decreases in salaries & benefits, contracts, and materials. Personnel increases include step increases, benefit rate adjustments, a total pay scale increase of 2.0% for non-collectively bargained City employees, and the cost of adding one full-time Administrative Services Manager position.	1.00	\$470,946
<b>City Manager's Office</b> The FY 2024 budget included one-time funding for small business economic development which is removed in the FY 2025 budget.	0.00	(\$500,000)
City Manager's Office		
Reduction in consulting services due to efficiencies identified within the current vendor contract. Reduction will have no impact on current level of services internally or externally and represents a department efficiency savings.	0.00	(\$62,000)
TOTAL FY 2025 PROPOSED ALL FUNDS BUDGET	24.00	\$6,083,214

Continued on the next page



### PERFORMANCE INDICATORS

Indicators in the City Council Priorities this Department contributes to:

- Annual improvement in resident perception of the City as welcoming Citizen involvement.
- Annual improvement in resident perception of opportunities to participate in community matters.
- Annual improvement in resident perception of the responsiveness of Alexandria government to resident's requests, questions, and concerns.
- Annual improvement in resident perception of Alexandria government's transparency to the public.
- Percentage of full time City staff who leave employment with the City of Alexandria during each year.
- Percentage of full time City staff who are promoted to a new position and higher pay grade during each year.
- Annual improvement in the percent of employees who report trust in leadership and managers to lead the City to future success.
- Annual improvement in the percent of employees who are likely to recommend the City government as a place to work.



### SERVICES PROVIDED BY DEPARTMENT

Service	Description
Leadership, organizational and employee development	Provide strategic support to City-wide and departmental leadership teams as well as to individual employees to foster a high performance organization.
Legislative advocacy/affairs	Represent City's priorities and interests at State and Federal level.
Oversight of City Operations	Ensure the effective management of the daily operations of City government.
Policy Development and Implementation	Propose policies to City Council for its consideration.
Strategic Budget Development	Prepare and provide direction for proposing annual budget priorities and financial plan for City Government operations.
Tax Revenue Growth	Improve the City's business economy, as well as grow the governmental tax revenues which fund the City government.
Development and Implementation of 10-year Capital Improvement Plan	Propose a 10-year Capital Improvement Plan.
Partnership Development	Lead in identifying opportunities to partner with other entities to achieve City and regional goals and implement resulting initiatives.
Customer Assistance and Problem Solving	Interact and communicate with residents and business to address issues and needs.

## Office of Communications and Community Engagement



The Office of Communications and Community Engagement exists to cultivate the relationship between the City and community through a central hub of intentional communications and community engagement strategies.

#### **Department Contact Info**

703.746.3965

http://www.alexandriava.gov/Communications

#### **Department Head**

**Ebony Fleming** 

## Office of Communications and Community Engagement



### **EXPENDITURE SUMMARY**

	FY 2023 Actual	FY 2024 Approved	FY 2025 Proposed	\$ Change 2024 - 2025	% Change 2024 - 2025
Expenditures By Character					
Personnel	\$1,319,013	\$1,580,585	\$2,161,069	\$580,484	36.7%
Non-Personnel	\$363,833	\$847 <i>,</i> 985	\$269,214	(\$578,771)	-68.3%
Total	\$1,682,846	\$2,428,570	\$2,430,283	\$1,713	0.1%
Expenditures by Fund					
General Fund	\$1,682,846	\$2 <i>,</i> 428,570	\$2,430,283	\$1,713	0.1%
Total	\$1,682,846	\$2,428,570	\$2,430,283	\$1,713	0.1%
Total Department FTEs	12.00	12.00	16.00	4.00	33.3%

### FISCAL YEAR HIGHLIGHTS

- Personnel increases include the following staff additions: one Community Engagement Manager and two Community Engagement Specialist positions to be funded from \$400,000 added in FY 2023 as contingency funding for planning and implementation of City-wide community outreach, engagement, and communications strategies and initiatives and one Communications and Public Information Officer position transferred from the Alexandria Police Department.
- Personnel increases also include standard step and benefit rate adjustments and a total pay scale increase of 2.0% for noncollectively bargained City employees. These personnel expenditures increases are partially offset by an increased City-wide vacancy savings factor for FY 2025.
- Non-personnel decreases include the transfer of the FY 2023 contingency funding to personnel to fund the additional staffing and the removal of one-time funding used for media and production equipment purchases and office space expansion to house increased staffing levels.

### CITY OF ALEXANDRIA, VIRGINIA Office of Communications and Community Engagement



### DEPARTMENT CHANGES TO CITY SERVICES

Adjustments	FTE	Amount
TOTAL FY 2024 APPROVED ALL FUNDS BUDGET	12.00	\$2,428,570
All Programs		
Current services adjustments reflect the change in cost of continuing the current level of service into the next fiscal year, including regular increases and/or decreases in salaries & benefits, contracts, materials.	0.00	\$20,269
Office of Communications and Community Engagement		
The FY 2025 Proposed Budget includes the addition of three full-time positions, one Community Engagement Manager and two Community Engagement Specialists, funded by a transfer from funds previously budgeted within the non-personnel consulting budget.	3.00	0.00
Office of Communications and Community Engagement		
The Department's FY 2025 budget includes one Communications and Public Information Officer (PIO) position transferred from the Alexandria Police Department, with a second PIO position in the process of being transferred.	1.00	\$170,230
Office of Communications and Community Engagement		
Reduction in professional fees, printing and binding, photocopying, interpretation, and consulting services identified from historically efficient spending trends. This represents a department efficiency savings.	0.00	(\$24,286)
Office of Communications and Community Engagement		
FY25 Proposed Budget reflects the removal of the one-time funding for office space to accommodate increased staffing in the FY24 Approved Budget.	0.00	(\$150,000)
Office of Communications and Community Engagement		
FY25 Proposed Budget reflects the removal of the one-time funding for media and production equipment allocated during the FY24 Approved Budget.	0.00	(\$14,500)
TOTAL FY 2025 PROPOSED ALL FUNDS BUDGET	16.00	\$2,430,283

## Office of Communications and Community Engagement



### PERFORMANCE INDICATORS

Indicators in the City Council Priorities this Department contributes to:

- Annual improvement in resident perception of the City as welcoming Citizen involvement.
- Annual improvement in resident perception of the quality of public information services.
- Annual improvement in resident perception of opportunities to participate in community matters.
- Annual improvement in resident perception of the responsiveness of Alexandria government to residents' requests, questions, and concerns.
- Annual improvement in resident perception of Alexandria government's transparency to the public.
- Annual improvement in resident perception of the quality of the City of Alexandria's economic development services.

## Office of Communications and Community Engagement



### **PERFORMANCE INDICATORS**

#### **Department Key Indicators**

All data is reported by the department. Blue arrows indicate improvement, red arrows indicate a need for improvement, gray arrows are neutral, and N/A does not indicate a trend. The dashed line is the target selected by the department.

	Most Recent	Change from Last	Annual Trend
Percent of pages not meeting plain language standards	93%		93% CY23
Accessibility score for ADA compliance on Alexandriava.gov	77.3		77.3 84.8 CY23
Monthly language translation users on Alexandriava.gov	768		768 CY23
Average engagement rate for posts and content across all social platforms	2.8%		2.8% CY23

### CITY OF ALEXANDRIA, VIRGINIA Office of Communications and Community Engagement



### SERVICES PROVIDED BY DEPARTMENT

Service	Description
Strategic Communications	Development of external and internal messaging.
Website Content Management	Oversight and maintenance of content on the City's external and internal websites.
Internal Communications	Distribution of routine and emergency information to employees.
Print Publications	Design and layout of print publications for external and internal use.
Public Information	Distribution of routine and emergency information to the public.
Video Production	Development and production of external and internal video content.
Media Relations	Coordination with news media.
Outreach and Liaison	Coordination of City Academies, special recognition events, and boards and commissions.

## Finance Department



The Finance Department is responsible for the assessment, collection, and enforcement of all City taxes, the management of cash flow and investments, accounting for and reporting the City's financial position, processing payroll, executing a fair and competitive procurement environment, assessing all real and personal property in the City, managing the City's risk and safety programs, and managing the City's pension plans. The goal of the Finance Department is to treat all employees, residents, and business owners professionally, with fairness and compassion.

#### **Department Contact Info**

703.746.4800

www.alexandriava.gov/finance

#### **Department Head**

**Kendel Taylor** 

## Finance Department



### **EXPENDITURE SUMMARY**

	FY 2023	FY 2024	FY 2025	\$ Change	% Change
	Actual	Approved	Proposed	2024 - 2025	2024 - 2025
Expenditures By Character					
Personnel	\$10,182,947	\$11,646,841	\$11,843,712	\$196,871	1.7%
Non-Personnel	\$3,162,693	\$3,713,141	\$3,759,951	\$46,810	1.3%
Capital Goods Outlay	\$29,246	\$69,353	\$69,353	\$0	0.0%
Total	\$13,374,886	\$15,429,335	\$15,673,016	\$243,681	1.6%
Expenditures by Fund					
General Fund	\$12,446,680	\$14,335,454	\$14,335,454	\$0	0.0%
Other Special Revenue	\$916,756	\$1,006,113	\$1,006,113	\$0	0.0%
Internal Service Fund	\$11,450	\$87,768	\$87,768	\$0	0.0%
Total	\$13,374,886	\$15,429,335	\$15,673,016	\$243,681	1.6%
Total Department FTEs	109.25	108.00	109.00	1.00	0.9%

### FISCAL YEAR HIGHLIGHTS

- Personnel expenditure increases are driven by standard step and benefit rate adjustments and a total pay scale increase of 2.0% for non-collectively bargained City employees. These personnel expenditure increases are partially offset by an increased City-wide vacancy savings factor for FY 2025. In addition to these changes, the department received funding for a Debt Manager position and a new business compliance program.
- Non-personnel increases are a result of regular contractual fee changes and ongoing charges for software maintenance.
- The FY 2025 budget also includes an additional \$225,000 in projected revenue due to a proposed increase in delinquent personal property tax penalties for delinquencies beyond 30 days. This penalty will incur an additional 15% on all personal property tax payments that are delinquent by more than 30 days. The current penalty stops at 10%, meaning this will result in a total late payment penalty of 25% after 30 days.

### city of alexandria, virginia Finance Department



### DEPARTMENT CHANGES TO CITY SERVICES

Adjustments	FTE	Amount
TOTAL FY 2024 APPROVED ALL FUNDS BUDGET	108.00	\$15,429,335
All Programs		
Current services adjustments reflect the change in cost of continuing the current level of service into the next fiscal year, including regular increases and/or decreases in salaries & benefits, contracts, and materials. Personnel increases include a total pay scale increase of 2.0% for non-collectively bargained City employees, which is offset by the application of an increased City-wide vacancy savings factor for FY 2025, and the implementation of previously approved collective bargaining agreements for employees within those groups.	0.00	\$73,681
Business Compliance		
The FY 2025 budget includes \$20,000 for a business tax compliance program. The program will bring in seasonal/student employees to work with City tax staff to understand City requirements and identify businesses with noncompliant or outdated tax filings.	0.00	\$20,000
Debt Manager		
Funding is provided for a new Debt/Investment Manager position within the Leadership & Management division. As the City's capital commitments and long-term borrowing continue to grow, this position will manage debt service payments and file all necessary disclosures. In addition to serving as lead on debt service payments, this position with work with stakeholders City-wide to optimize future borrowing and ensure cash-flows remain stable.	1.00	\$150,000
TOTAL FY 2025 PROPOSED ALL FUNDS BUDGET	109.00	\$15,673,016

# Finance Department

### **PERFORMANCE INDICATORS**

Indicators in the City Council Priorities this Department contributes to:

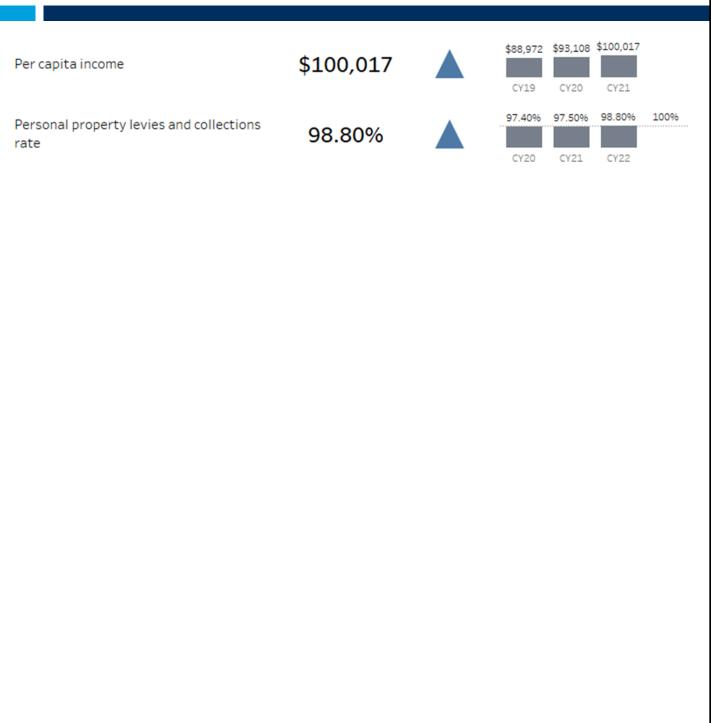
- Annual growth in the City's gross business receipts
- Annual growth in the City's gross transient lodging sales
- Annual growth in the City's gross sales receipts
- Annual growth in the City's gross meals receipts
- Annual improvement in resident perception of Alexandria government's transparency to the public
- Increase in the value added to the tax base by new development projects to target exceeding the 3-year average of \$504M

I	The information in this dashboard was reported by the Arrow indicator colors: Improving, needs improvemen	Department M Finance						
i		Most Recent	Change from Last		Annual	Trend		
	Number of bond rating agencies rating the City their highest rating	2		2 FY21	2 FY22	2 FY23	2	
	Local gross domestic product (in billions)	\$13.1		\$12.10 CY20	\$12.10 CY21	\$13.1 CY22	\$13.1	
	Number of significant deficiencies identified in external audit	0		0 FY20	0 FY21	0 FY22	0	
	Rate of return on City funds invested	3.56%		0.43% FY20	0.28%	3.56% FY22		
	Total taxable assessed value of real property (in billions)	\$48.3		\$43.8 CY21	\$46.6 CY22	\$48.3 CY23		



### city of Alexandria, Virginia Finance Department

### **PERFORMANCE INDICATORS**





### city of Alexandria, Virginia Finance Department



### SERVICES PROVIDED BY DEPARTMENT

Service	Description
Business Tax	Administers the assessment of the City's business taxes (e.g. business license, meals tax, etc.)
Car Tax	Administers the assessment of the City's personal property tax (car tax).
Finance Administration	Responsible for financial management, human resources, information technology and other administrative functions.
Financial Reporting	Produces City's Annual Comprehensive Financial Report (ACFR), manages City's annual audit, and produces monthly, annual, and ad hoc financial reports and analyses.
Purchasing	Issues and maintains all City contracts, manages commercial fuel and purchase card programs, and is responsible for purchasing goods, services, construction, and insurance in support of all City departments.
Real Property Assessment	Assessment of all real property (residential and commercial) in the City.
Tax Billing	Prepares and sends accurate bills for all City taxes.
Cash Management and Invest- ment	Day-to-day management of all City cash and investments.
Claims Management	Day-to-day administration of claims made against the City.
Discovery and Collections	Ensures City taxpayers are in compliance with local tax laws, including the assessment and col- lection of all liabilities.
Electronic Payment Processing	Processing of electronic payments (i.e. online payments)
Financial Business Processes	Maintains and manages updates to all electronic financial business processes
General Accounting	Maintains records of the financial operations of the City, prepares checks to fulfill City obliga- tions to vendors, and monitors expenditures and revenues to determine compliance.
Payroll	Produces the City's bi-weekly payroll.
Pension Administration	Manages the pension and deferred compensation (457) plans for City employees, including sworn public safety employees.
Physical Payment Processing	Processing physical payments (e.g. in-person payments, mail, etc.)
Risk and Safety	Administration of the City's central risk mitigation and safety improvement efforts; management of City-wide insurance portfolio.
Special Billing	Issues, tracks, and collects receivables owed to the City related to citations for violations, bills for service, and other sources.
Board of Equalization	Forum to contest real property appraisals.
Retirement Administration	Provides and facilitates seminars, workshops, webinars, and counseling to assist employees with retirement and financial planning.

## Finance Department



### PROGRAM LEVEL SUMMARY

	FY 2023	FY 2024	FY 2025	\$ Change	% Change
Program	Actual	Approved	Proposed	2024 - 2025	2024 - 2025
Accounting	\$2,863,120	\$2,873,357	\$2,855,321	(\$18,036)	-0.6%
Leadership & Management	\$1,203,180	\$2,088,278	\$2,032,272	(\$56,006)	-2.7%
Pension Administration	\$1,028,460	\$1,188,396	\$1,247,478	\$59 <i>,</i> 082	5.0%
Purchasing	\$487,682	\$498 <i>,</i> 639	\$474,472	(\$24,167)	-4.8%
Real Estate Assessments	\$1,412,704	\$1,522,566	\$1,601,915	\$79 <i>,</i> 349	5.2%
Revenue	\$3,876,603	\$4,224,494	\$4,317,567	\$93 <i>,</i> 073	2.2%
Risk Management	\$407,299	\$407,173	\$402,444	(\$4,729)	-1.2%
Treasury	\$2,095,838	\$2,626,432	\$2,741,547	\$115,115	4.4%
Total Expenditures (All Funds)	\$13,374,886	\$15,429,335	\$15,673,016	\$243,681	1.6%

- All divisions saw minor increases due to regular step increases and benefit adjustments, and the City-wide 2.0% payscale increase for non-bargained employees. These increases were partially or completely offset by a higher vacancy savings factor based on staffing and turnover.
- Decreases in Leadership & Management are offset by additional funding for one new FTE and a business tax compliance program.

### CITY OF ALEXANDRIA, VIRGINIA Finance Department



### PROGRAM LEVEL SUMMARY

	FY 2023	FY 2024	FY 2025	\$ Change	% Change
Program	Actual	Approved	Proposed	2024 - 2025	2024 - 2025
Accounting	16.75	17.00	17.00	0.00	0.0%
Leadership & Management	12.00	11.00	12.00	1.00	9.1%
Pension Administration	6.00	6.00	6.00	0.00	0.0%
Purchasing	11.00	11.00	11.00	0.00	0.0%
Real Estate Assessments	13.00	13.00	13.00	0.00	0.0%
Revenue	29.00	29.00	29.00	0.00	0.0%
Risk Management	3.00	3.00	3.00	0.00	0.0%
Treasury	18.50	18.00	18.00	0.00	0.0%
Total FTEs	109.25	108.00	109.00	1.00	0.9%

• Leadership & Management gain 1.0 FTE for a Debt Manager position.

### CITY OF ALEXANDRIA, VIRGINIA Finance Department



### ACCOUNTING

**Program Description:** This program prepares financial reports, pays employees and vendors, and performs reconciliations.

	FY 2023	FY 2024	FY 2025	\$ Change	% Change
Expenditures by Character	Actual	Approved	Proposed	2024 - 2025	2024 - 2025
Personnel	\$1,767,416	\$1,849,958	\$1,836,567	(\$13,391)	-0.7%
Non-Personnel	\$1,095,704	\$1,020,614	\$1,015,969	(\$4 <i>,</i> 645)	-0.5%
Capital Goods Outlay	\$0	\$2,785	\$2,785	\$0	0.0%
Total Program Expenditures (All Funds)	\$2,863,120	\$2,873,357	\$2,855,321	(\$18,036)	-0.6%
Total Program FTEs	16.75	17.00	17.00	0.00	0.0%

### LEADERSHIP & MANAGEMENT

Program Description: This program manages general departmental administration and provides City-wide financial management.

	FY 2023	FY 2024	FY 2025	\$ Change	% Change
Expenditures by Character	Actual	Approved	Proposed	2024 - 2025	2024 - 2025
Personnel	\$1,075,480	\$1,712,260	\$1,658,254	(\$54,006)	-3.2%
Non-Personnel	\$98,454	\$309,450	\$307 <i>,</i> 450	(\$2,000)	-0.6%
Capital Goods Outlay	\$29,246	\$66,568	\$66,568	\$0	0.0%
Total Program Expenditures (All Funds)	\$1,203,180	\$2,088,278	\$2,032,272	(\$56,006)	-2.7%
Total Program FTEs	12.00	11.00	12.00	1.00	9.1%

# Finance Department



### PENSION ADMINISTRATION

**Program Description:** This program is responsible for pension investment, plan administration, and retirement education and planning for City employees.

	FY 2023	FY 2024	FY 2025	\$ Change	% Change
Expenditures by Character	Actual	Approved	Proposed	2024 - 2025	2024 - 2025
Personnel	\$949,398	\$986,219	\$1,048,286	\$62,067	6.3%
Non-Personnel	\$79,062	\$202,177	\$199,192	(\$2,985)	-1.5%
Total Program Expenditures (All Funds)	\$1,028,460	\$1,188,396	\$1,247,478	\$59 <i>,</i> 082	5.0%
Total Program FTEs	6.00	6.00	6.00	0.00	0.0%

### PURCHASING

Program Description: This program is responsible for centralized City procurement.

	FY 2023	FY 2024	FY 2025	\$ Change	% Change
Expenditures by Character	Actual	Approved	Proposed	2024 - 2025	2024 - 2025
Personnel	\$233,240	\$262,605	\$243 <i>,</i> 408	(\$19,197)	-7.3%
Non-Personnel	\$254,442	\$236,034	\$231,064	(\$4,970)	-2.1%
Total Program Expenditures (All Funds)	\$487,682	\$498,639	\$474,472	(\$24,167)	-4.8%
Total Program FTEs	11.00	11.00	11.00	0.00	0.0%

# Finance Department



### **REAL ESTATE ASSESSMENTS**

**Program Description:** This program assesses the value of each parcel of real estate in the City, the value of which is used to bill for the real estate tax.

	FY 2023	FY 2024	FY 2025	\$ Change	% Change
Expenditures by Character	Actual	Approved	Proposed	2024 - 2025	2024 - 2025
Personnel	\$1,238,515	\$1,300,734	\$1,380,083	\$79 <i>,</i> 349	6.1%
Non-Personnel	\$174,189	\$221,832	\$221,832	\$0	0.0%
Total Program Expenditures (All Funds)	\$1,412,704	\$1,522,566	\$1,601,915	\$79,349	5.2%
Total Program FTEs	13.00	13.00	13.00	0.00	0.0%

### REVENUE

**Program Description:** This program performs the assessment, collection, audit, and analysis of business taxes and personal property taxes (car tax).

	FY 2023	FY 2024	FY 2025	\$ Change	% Change
Expenditures by Character	Actual	Approved	Proposed	2024 - 2025	2024 - 2025
Personnel	\$3,091,515	\$3,657,173	\$3,678,616	\$21,443	0.6%
Non-Personnel	\$785,088	\$567,321	\$638,951	\$71 <i>,</i> 630	12.6%
Total Program Expenditures (All Funds)	\$3,876,603	\$4,224,494	\$4,317,567	\$93 <i>,</i> 073	2.2%
Total Program FTEs	29.00	29.00	29.00	0.00	0.0%

## Finance Department



#### **RISK MANAGEMENT**

**Program Description:** This program administers the City's workers' compensation claims, manages the City's insurance portfolio, and oversees the City's safety program.

	FY 2023	FY 2024	FY 2025	\$ Change	% Change
Expenditures by Character	Actual	Approved	Proposed	2024 - 2025	2024 - 2025
Personnel	\$366,514	\$358,877	\$354,148	(\$4,729)	-1.3%
Non-Personnel	\$40,785	\$48,296	\$48,296	\$0	0.0%
Total Program Expenditures (All Funds)	\$407,299	\$407,173	\$402,444	(\$4,729)	-1.2%
Total Program FTEs	3.00	3.00	3.00	0.00	0.0%

#### TREASURY

Program Description: This program bills, receives, invests, and manages all City monies.

	FY 2023	FY 2024	FY 2025	\$ Change	% Change
Expenditures by Character	Actual	Approved	Proposed	2024 - 2025	2024 - 2025
Personnel	\$1,460,869	\$1,519,015	\$1,644,350	\$125,335	8.3%
Non-Personnel	\$634,969	\$1,107,417	\$1,097,197	(\$10,220)	-0.9%
Total Program Expenditures (All Funds)	\$2,095,838	\$2,626,432	\$2,741,547	\$115,115	4.4%
Total Program FTEs	18.50	18.00	18.00	0.00	0.0%



The Department of General Services is responsible for the management, repair, renovation and construction of City-owned facilities; the sale and acquisition of real estate; lease administration; and support services. The Department of General Services staff strive to provide both internal and external customers with quality services by responding to service requests in a timely manner, listening to our customers, and seeking assurance that customers are satisfied with the resolution.

#### **Department Contact Info**

703.746.4770

www.alexandriava.gov/generalservices

#### Department Head

Jeremy McPike

## General Services



#### **EXPENDITURE SUMMARY**

	FY 2023	FY 2024	FY 2025	\$ Change	% Change
	Actual	Approved	Proposed	2024 - 2025	2024 - 2025
Expenditures By Character					
Personnel	\$5,490,913	\$6,256,157	\$6,399,082	\$142,925	2.3%
Non-Personnel	\$6,520,229	\$8,788,185	\$8,691,791	(\$96 <i>,</i> 394)	-1.1%
Capital Goods Outlay	\$27,960	\$56 <i>,</i> 008	\$96 <i>,</i> 008	\$40,000	71.4%
Total	\$12,039,102	\$15,100,350	\$15,186,881	\$86,531	0.6%
Expenditures by Fund					
General Fund	\$11,687,557	\$14,919,342	\$15,005,873	\$86,531	0.6%
Fiscal Year Grants	\$0	\$0	\$0	\$0	0.0%
Other Special Revenue	\$177,205	\$125,000	\$125,000	\$0	0.0%
Internal Service Fund	\$27,960	\$56 <i>,</i> 008	\$56 <i>,</i> 008	\$0	0.0%
American Rescue Plan	\$146,380	\$0	\$0	\$0	0.0%
Total	\$12,039,102	\$15,100,350	\$15,186,881	\$86,531	0.6%
Total Department FTEs	62.83	61.20	62.20	1.00	1.6%

### FISCAL YEAR HIGHLIGHTS

- Personnel expenditure increases are driven by standard step and benefit rate adjustments and a total pay scale increase of 2.0% for non-collectively bargained City employees. These expenditures are partially offset by an increased City-wide vacancy savings factor for FY 2025. In addition to these changes, this Department's personnel changes include the reclassification of one Portfolio Manager and the addition of one Building Engineer II.
- Further increases to personnel expenditures are driven by salary and benefit enhancements included in the Labor and Trades collective bargaining agreement. This includes a \$1,000 bonus for bargaining unit employees at the start of FY 2025, as well as a 2.25% increase to unit payscales.
- Non-personnel decreases are driven by reductions in maintenance services at un-used City facilities, as well as the elimination of one-time funding for as-needed contracted services at the Del Pepper Center. These reductions are partially offset by regular increases in contracted service costs, such as elevator maintenance and landscaping.

### city of alexandria, virginia General Services



#### DEPARTMENT CHANGES TO CITY SERVICES

Adjustments	FTE	Amount
TOTAL FY 2024 APPROVED ALL FUNDS BUDGET	61.2	\$15,100,350
All Programs Current services adjustments reflect the change in cost of continuing the current level of service into the next fiscal year, including regular increases and/or decreases in salaries & benefits, contracts, and materials. Personnel increases include a total pay scale increase of 2.0% for non-collectively bargained City employees, which is offset by the application of an increased City-wide vacancy savings factor for FY 2025, and the implementation of previously approved collective bargaining agreements for employees within those groups. This also includes funding for salary and benefit enhancements for employees covered by the City's Labor and Trades collective bargaining unit.	0.00	\$184,290
<b>Contractual Services Reduction</b> The FY 2025 budget eliminates \$250,000 in one-time funding for contracted maintenance services. This funding was provided in the FY 2024 budget to support as-needed maintenance at the Del Pepper Center as City staff moved into the new facility.	0.00	(\$250,000)
Portfolio Manager The proposed budget includes funding for the reclassification of an existing Facilities Supervisor position into a dedicated Portfolio Manager for the Del Pepper Center at 4850 Mark Center Drive. This position will coordinate maintenance activities at the Center, allowing for more focused oversight of the City's largest facility.	0.00	\$64,241
King Street Reduction Following the movement of City offices to the Del Pepper Center, maintenance and cleaning services have been reduced at the 4480 King Street facility. This represents an efficiency saving with no impact to City services or facilities, as the King Street location is no longer in active use.	0.00	(\$40,000)
<b>Building Engineer</b> The FY 2025 budget provides for one additional Building Engineer II to support preventative maintenance operations at the Del Pepper Center. This position will work with the reclassified Portfolio Manager and the facilities existing maintenance team.	1.00	\$128,000
TOTAL FY 2025 PROPOSED ALL FUNDS BUDGET	62.2	\$15,186,881



#### PERFORMANCE INDICATORS

#### **Department Key Indicators**

All data is reported by the department. Blue arrows indicate improvement, orange arrows indicate a need for improvement, gray arrows are neutral, and N/A does not indicate a trend. The dashed line is the target selected by the department.

Arrow indicator colors: Improving, needs improvement, N/A.



### city of alexandria, virginia General Services



Percent of vendor spaces filled at the Old Town Farmers Market on average each week	98%		90% 94% 98% 99% FY21 FY22 FY23
Estimated average number of visitors to the Old Town Farmers Market yearly	190,000		165,401 187,000 190,000 200,000 FY21 FY22 FY23
Average number of days from impound to adoption	15		13 15 15 14 FY21 FY22 FY23
Number of pet licenses sold	4,135	▼	4,934 4,723 4,135 5,000 FY21 FY22 FY23
Number of animals sheltered	2,010		1,805 1,834 2,010 FY21 FY22 FY23
Number of sheltered animals adopted	1,600		1,500 1,439 1,600 1,400 FY21 FY22 FY23
Number of pieces of mail processed	241,888		350,544 310,876 241,888 350,000 FY21 FY22 FY23
Number of print jobs processed	1,369		1,338 1,322 1,369 1,400 FY21 FY22 FY23
Total City energy use (million BTU's) in City Owned Facilities	160,730	▼	170,279 167,685 160,730 127,709 FY20 FY21 FY22
Percentage of City's total electricity that comes from renewable energy sources	100.0%		95.2% 90.5% 100.0% 100% FY20 FY21 FY22

### city of alexandria, virginia General Services



Service	Description
Farmer's Market	The Farmer's Market provides increased access to healthy foods and other goods in Old Town.
Project Planning & Construction Management	Develops and manages capital and construction projects for City facilities.
Animal Shelter, Adoption, and Control	Provides animal shelter management, licensing and public service programs.
Budget Management	Staff prepare, implement and monitor the department operational and capital budgets.
Community Energy Programs	This service facilitates programs and education to encourage Alexandria community residents and businesses to utilize best practices to reduce energy use, and greenhouse gas emissions.
Emergency Response	Provides emergency planning and response during weather and non weather related events that impact City facilities.
Energy Management	Energy Management reduces City government costs and greenhouse gas emissions by minimizing energy use in City government facilities, operations, and vehicular fleet.
Facility Asset Management	This service provides customer service and support to City departments in regards to the maintenance, health, and safety of City facilities.
General Administration	Provides staff management, customer service, logistical support, and inter-departmental and intra-departmental coordination.
Procurement	The service provides procurement support for all goods, services and work that is vital to the department.
Utility Management	Utility Management includes the acquisition of utility & fuel resources; utility budgeting, bill processing & payment; and utility cost-saving analysis on behalf of City government agencies.
Utility Regulatory & Policy Affairs	This service provides support to City Council and the City Manager on local, state, and federal energy and sustainability policy issues.
Financial Management	Administrative staff provide various financial management functions.
Human Resources Management	Provide human resources services and support for departmental employees and serve as department liaison to the City central HR Department.
Print Services	This service provides high speed copying, binding, and makes self-service copying available to all City staff.
Real Estate Management	This service includes lease administration, revenue collection, and disposition of real estate.
Mail Services	Print Services delivers internal and external mail on the behalf of all City staff.
Support Services	This service offer support and customer service to City departments for requests such as document disposal, surplus management, furniture relocation, and event and meeting set ups.



#### PROGRAM LEVEL SUMMARY

	FY 2023	FY 2024	FY 2025	\$ Change	% Change
Program	Actual	Approved	Proposed	2024 - 2025	2024 - 2025
Leadership and Management	\$1,609,098	\$1,823,186	\$1,786,506	(\$36,680)	-2.0%
Energy Management	\$907,140	\$1,271,078	\$1,273,372	\$2,294	0.2%
External Services	\$1,342,954	\$1,419,608	\$1,465,231	\$45 <i>,</i> 623	3.2%
Facilities Management	\$7,776,084	\$10,225,898	\$10,273,494	\$47 <i>,</i> 596	0.5%
Printing & Mail Services	\$403,826	\$360,580	\$388,278	\$27,698	7.7%
Total Expenditures (All Funds)	\$12,039,102	\$15,100,350	\$15,186,881	\$86,531	0.6%

• Most divisions see minor increases as a result of regular salary and benefit increases for employees, as well as specific increases for collectively-bargained employees. These increases are partially offset by an increased City-wide vacancy savings factor.

• Personnel increases are further offset by reductions to contracted maintenance services at the 4480 King Street and Del Pepper Center facilities.

### city of alexandria, virginia General Services



#### PROGRAM LEVEL SUMMARY

Program	FY 2023	FY 2024	FY 2025	\$ Change	% Change
Program	Actual	Approved	Proposed	2024 - 2025	2024 - 2025
Leadership and Management	11.00	11.00	11.00	0.00	0.0%
Energy Management	6.00	3.00	3.00	0.00	0.0%
External Services	0.40	0.40	0.40	0.00	0.0%
Facilities Management	40.80	41.80	42.80	1.00	2.4%
Printing & Mail Services	4.63	5.00	5.00	0.00	0.0%
Total FTEs	62.83	61.20	62.20	1.00	1.6%

• The Facilities Management division sees an increase of 1.00 FTE following the addition of one Building Engineer II position.



#### LEADERSHIP & MANAGEMENT

**Program Description:** This program provides department managed business processes, administers animal shelter management and animal control, Old Town Farmer's Market, and real estate management.

	FY 2023	FY 2024	FY 2025	\$ Change	% Change
Expenditures by Character	Actual	Approved	Proposed	2024 - 2025	2024 - 2025
Personnel	\$1,395,792	\$1,524,837	\$1,343,427	(\$181,410)	-11.9%
Non-Personnel	\$185,346	\$242,341	\$347,071	\$104,730	43.2%
Capital Goods Outlay	\$27,960	\$56,008	\$96,008	\$40,000	71.4%
Total Program Expenditures (All Funds)	\$1,609,098	\$1,823,186	\$1,786,506	(\$36,680)	-2.0%
Total Program FTEs	11.00	11.00	11.00	0.00	0.0%

#### **ENERGY MANAGEMENT**

Program Description: This program provides energy management to support city operations.

	FY 2023	FY 2024	FY 2025	\$ Change	% Change
Expenditures by Character	Actual	Approved	Proposed	2024 - 2025	2024 - 2025
Personnel	\$469,987	\$256,336	\$258 <i>,</i> 630	\$2,294	0.9%
Non-Personnel	\$437,153	\$1,014,742	\$1,014,742	\$0	0.0%
Total Program Expenditures (All Funds)	\$907,140	\$1,271,078	\$1,273,372	\$2,294	0.2%
Total Program FTEs	6.00	3.00	3.00	0.00	0.0%



#### **EXTERNAL SERVICES**

**Program Description:** This program provides management of the Old Town Farmers' Market and administers animal shelter management and the animal control contract.

	FY 2023	FY 2024	FY 2025	\$ Change	% Change
Expenditures by Character	Actual	Approved	Proposed	2024 - 2025	2024 - 2025
Personnel	\$61,276	\$58,190	\$58 <i>,</i> 907	\$717	1.2%
Non-Personnel	\$1,281,678	\$1,361,418	\$1,406,324	\$44,906	3.3%
Total Program Expenditures (All Funds)	\$1,342,954	\$1,419,608	\$1,465,231	\$45,623	3.2%
Total Program FTEs	0.40	0.40	0.40	0.00	0.0%

### FACILITIES MANAGEMENT

**Program Description:** This program provides building portfolio management and capital improvements planning/designing/ construction management.

	FY 2023	FY 2024	FY 2025	\$ Change	% Change
Expenditures by Character	Actual	Approved	Proposed	2024 - 2025	2024 - 2025
Personnel	\$3,250,706	\$4,050,596	\$4,344,222	\$293,626	7.2%
Non-Personnel	\$4,525,378	\$6,175,302	\$5,929,272	(\$246,030)	-4.0%
Total Program Expenditures (All Funds)	\$7,776,084	\$10,225,898	\$10,273,494	\$47,596	0.5%
Total Program FTEs	40.80	41.80	42.80	1.00	2.4%



#### **PRINTING & MAIL SERVICES**

Program Description: This program provides print services and mail delivery services.

	FY 2023	FY 2024	FY 2025	\$ Change	% Change
Expenditures by Character	Actual	Approved	Proposed	2024 - 2025	2024 - 2025
Personnel	\$313,152	\$366,198	\$393 <i>,</i> 896	\$27,698	7.6%
Non-Personnel	\$90,674	(\$5 <i>,</i> 618)	(\$5,618)	\$0	0.0%
Total Program Expenditures (All Funds)	\$403,826	\$360,580	\$388,278	\$27,698	7.7%
Total Program FTEs	4.63	5.00	5.00	0.00	0.0%

#### CITY OF ALEXANDRIA, VIRGINIA Human Resources



The mission of the Department of Human Resources is to be a fair, objective, and strategic partner with the stakeholders of the City of Alexandria, striving for excellence in the work that we do. The Department of Human Resources supports the City in all efforts to recruit, retain, develop, and motivate its greatest asset – employees.

#### **Department Contact Info**

703.746.3777

www.alexandriava.gov/HR

#### **Department Head**

Jean Kelleher

#### CITY OF ALEXANDRIA, VIRGINIA Human Resources



#### **EXPENDITURE SUMMARY**

	FY 2023	FY 2024	FY 2025	\$ Change	% Change
	Actual	Approved	Proposed	2024 - 2025	2024 - 2025
Expenditures By Character					
Personnel	\$3,228,322	\$4,137,910	\$3,706,379	(\$431,531)	-10.4%
Non-Personnel	\$1,755,747	\$2,218,424	\$2,104,861	(\$113,563)	-5.1%
Total	\$4,984,069	\$6,356,334	\$5,811,240	(\$545,094)	-8.6%
Expenditures by Fund					
General Fund	\$4,984,069	\$6,356,334	\$5,811,240	(\$545,094)	-8.6%
Total	\$4,984,069	\$6,356,334	\$5,811,240	(\$545,094)	-8.6%
Total Department FTEs	27.00	28.00	28.00	0.00	0.0%

### FISCAL YEAR HIGHLIGHTS

- Personnel decreases are driven by turnover within the department, as well as a City-wide increase in vacancy savings. These decreases are partially offset by regular increases to salaries and benefits, as well as a 2.0% salary increase for non-collectively bargained employees.
- Non-personnel decreases are a result of department-wide reductions to professional and contractual services, as well the elimination of one-time funding for advertising.

### city of alexandria, virginia Human Resources



#### DEPARTMENT CHANGES TO CITY SERVICES

Adjustments	FTE	Amount
TOTAL FY 2024 APPROVED ALL FUNDS BUDGET	28.00	\$6,356,334
All Programs Current services adjustments reflect the change in cost of continuing the current level of service into the next fiscal year, including regular increases and/or decreases in salaries & benefits, contracts, and materials. Personnel increases include a total pay scale increase of 2.0% for non-collectively bargained City employees, which is offset by the application of an increased City-wide vacancy savings factor for FY 2025.	0.00	(\$431,531)
All Programs Reduction of funding to all divisions based on prior year spending. This reduction represents an efficiency saving with minimal impact to service provision, as unused funding for professional and consulting services is removed from the budget.	0.00	(\$63,563)
Talent Acquisition   Elimination of one-time funding for advertising and recruitment as part of the FY24 Approved Budget.	0.00	(\$50,000)
TOTAL FY 2025 PROPOSED ALL FUNDS BUDGET	28.00	\$5,811,240

#### CITY OF ALEXANDRIA, VIRGINIA Human Resources



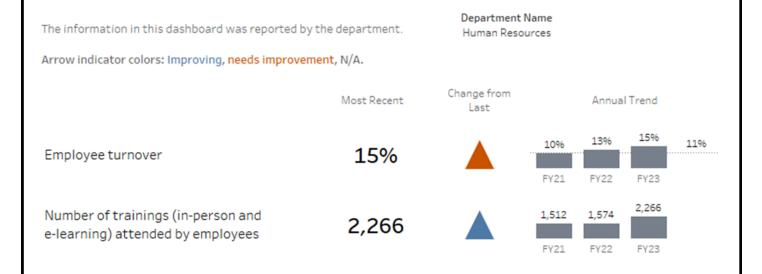
#### PERFORMANCE INDICATORS

#### City Council priorities supported by this Department

- Percentage of full time City staff who leave employment with the City of Alexandria during each year
- Percentage of full time City staff who are promoted to a new position and higher pay grade during each year
- Annual improvement in the percent of employees that report trust in leadership and managers to lead the City to future success
- Annual improvement in the percent of employees that are likely to recommend the City government as a place to work

#### **Department Key Indicators**

All data is reported by the department. Blue arrows indicate improvement, orange arrows indicate a need for improvement, gray arrows are neutral, and N/A does not indicate a trend. The dashed line is the target selected by the department.



### city of alexandria, virginia Human Resources



Service	Description
Benefits	Provides leadership and guidance on City government employee benefit policies and administers benefit programs to attract, motivate, engage, and retain talent.
Compensation and Human Resources Information Systems (HRIS)	Designs and administers compensation programs to attract, motivate and retain talent; and manages human resource transactions and data.
Employee Relations	Provides guidance, counsel and information to City government agencies on employment laws, regulations and policies to enhance the employee experience.
Learning and Development	Provides internal consulting services and programs to enhance and improve City government departmental and individual performance.
Strategy and Operations	Develops the human resources strategic direction of the City government, and drives performance and operational excellence.
Talent Acquisition	Attracts and recruits the best talent from diverse pools to achieve City government strategic
Legal Counsel	Consults with outside general counsel for employment law matters and investigations.

#### CITY OF ALEXANDRIA, VIRGINIA Human Resources



### PROGRAM LEVEL SUMMARY

	FY 2023	FY 2024	FY 2025	\$ Change	% Change
Program	Actual	Approved	Proposed	2024 - 2025	2024 - 2025
Strategy and Operations	\$826,528	\$757,362	\$1,126,292	\$368,930	48.7%
Employee Relations, Talent Acquisition,					
Learning and Development	\$1,817,411	\$2,271,068	\$1,702,765	(\$568,303)	-25.0%
Employee Benefits, Compensation and HR					
Information Systems (HRIS)	\$2,340,130	\$3,327,904	\$2,982,183	(\$345,721)	-10.4%
Total Expenditures (All Funds)	\$4,984,069	\$6,356,334	\$5,811,240	(\$545,094)	-8.6%

- Personnel expenditures increase in Strategy and Operations due to movement of 1.00 FTE from the Employee Relations, Talent Acquisition, Learning and Development division, as well as the reclassification of multiple senior executive positions. Decreases in other divisions due to increases in turnover and a higher city-wide vacancy savings factor.
- All divisions' non-personnel budgets see moderate decreases associated with the elimination of unused funding for contractual and professional services, advertising, and professional memberships.

### city of alexandria, virginia Human Resources



### PROGRAM LEVEL SUMMARY

	FY 2023	FY 2024	FY 2025	\$ Change	% Change
Program	Actual	Approved	Proposed	2024 - 2025	2024 - 2025
Strategy and Operations	6.00	4.00	5.00	1.00	25.0%
Employee Relations, Talent Acquisition,					
Learning and Development	8.00	11.00	10.00	(1.00)	-9.1%
Employee Benefits, Compensation and HR					
Information Systems (HRIS)	13.00	13.00	13.00	0.00	0.0%
Total FTEs	27.00	28.00	28.00	0.00	0.0%

• One FTE has moved from the Employee Relations, Talent Acquisition, Learning and Development division to Strategy and Operations.

#### CITY OF ALEXANDRIA, VIRGINIA Human Resources



#### **STRATEGY & OPERATIONS**

Program Description: This program provides leadership and enterprise resource planning.

Eveneditures by Character	FY 2023 Actual	FY 2024 Approved	FY 2025 Proposed	\$ Change 2024 - 2025	% Change 2024 - 2025
Expenditures by Character	Actual	Approved	FTOPOSEd	2024 - 2023	2024 - 2023
Personnel	\$509,042	\$441,731	\$811,224	\$369,493	83.6%
Non-Personnel	\$317,486	\$315,631	\$315,068	(\$563)	-0.2%
Total Program Expenditures (All Funds)	\$826,528	\$757,362	\$1,126,292	\$368,930	48.7%
Total Program FTEs	6.00	4.00	5.00	1.00	25.0%

# EMPLOYEE RELATIONS, TALENT ACQUISITION, LEARNING AND DEVELOPMENT

Program Description: This program provides employee relations, professional development, recruitment, and training.

	FY 2023	FY 2024	FY 2025	\$ Change	% Change
Expenditures by Character	Actual	Approved	Proposed	2024 - 2025	2024 - 2025
Personnel	\$1,263,718	\$1,681,281	\$1,190,978	(\$490,303)	-29.2%
Non-Personnel	\$553,693	\$589,787	\$511,787	(\$78,000)	-13.2%
Total Program Expenditures (All Funds)	\$1,817,411	\$2,271,068	\$1,702,765	(\$568,303)	-25.0%
Total Program FTEs	8.00	11.00	10.00	-1.00	-9.1%

#### CITY OF ALEXANDRIA, VIRGINIA Human Resources



#### EMPLOYEE BENEFITS, COMPENSATION & HRIS

Program Description: This programs supports the City's pay and benefits programs.

	FY 2023	FY 2024	FY 2025	\$ Change	% Change
Expenditures by Character	Actual	Approved	Proposed	2024 - 2025	2024 - 2025
Personnel	\$1,455,562	\$2,014,898	\$1,704,177	(\$310,721)	-15.4%
Non-Personnel	\$884,568	\$1,313,006	\$1,278,006	(\$35,000)	-2.7%
Total Program Expenditures (All Funds)	\$2,340,130	\$3,327,904	\$2,982,183	(\$345,721)	-10.4%
Total Program FTEs	13.00	13.00	13.00	0.00	0.0%

## Office of the Independent Policing Auditor



The City of Alexandria's Office of the Independent Policing Auditor was established as a mechanism to provide oversight and enhance accountability of the Alexandria Police Department (APD). The office serves as a proactive leader in law enforcement accountability of APD to the population it serves and is independent of APD, engaging in the following mechanisms:

- Complaint, Commendation and Feedback Intake and Review
- Administrative Misconduct Investigations
- APD Policy/Practices Review, Analysis and Recommendations
- Relationship Building
- Community Engagement
- Board Guidance
- Periodic Reporting
- Professional Development & Coverage
- Other Key Initiatives

To enhance policing legitimacy and to strengthen and maintain trust between and among APD and the community, the City Council appointed an Independent Community Policing Review Board. The Board provides timely, fair and objective reviews of administrative investigations conducted by the Independent Policing Auditor and APD as well as the Independent Policing Auditor's evaluation of policing policies, practices, procedures, and outcomes in Alexandria. The Board also recommends meaningful assessments and corrective recommendations intended to remedy discriminatory practices, including racial and social inequities; ensures the protection of all communities through recommended actions and reform, including in the criminal justice system; and recommends strategies for effectively implementing these reforms in our community.

#### **Department Contact Info**

703.746.4300

www.alexandriava.gov

#### Department Head

Kim Neal

## Office of the Independent Policing Auditor

#### EXPENDITURE SUMMARY

51/ 2022				
			4 - 4	
FY 2023	FY 2024	FY 2025	Ş Change	% Change
Actual	Approved	Proposed	2024 - 2025	2024 - 2025
\$148,060	\$178,440	\$467,418	\$288,978	161.9%
\$16,078	\$400,000	\$186,200	(\$213,800)	-53.5%
\$164,138	\$578,440	\$653,618	\$75,178	13.0%
\$164,138	\$578 <i>,</i> 440	\$653,618	\$75,178	13.0%
\$164,138	\$578,440	\$653,618	\$75,178	13.0%
1.00	1.00	3.00	2.00	200.0%
	\$148,060 \$16,078 <b>\$164,138</b> \$164,138 <b>\$164,138</b>	Actual   Approved     \$148,060   \$178,440     \$16,078   \$400,000     \$164,138   \$578,440     \$164,138   \$578,440     \$164,138   \$578,440	Actual   Approved   Proposed     \$148,060   \$178,440   \$467,418     \$16,078   \$400,000   \$186,200     \$164,138   \$578,440   \$653,618     \$164,138   \$578,440   \$653,618     \$164,138   \$578,440   \$653,618	Actual   Approved   Proposed   2024 - 2025     \$148,060   \$178,440   \$467,418   \$288,978     \$16,078   \$400,000   \$186,200   (\$213,800)     \$164,138   \$578,440   \$653,618   \$75,178     \$164,138   \$578,440   \$653,618   \$75,178     \$164,138   \$578,440   \$653,618   \$75,178

#### FISCAL YEAR HIGHLIGHTS

- Personnel changes are primarily driven by the addition of one full-time Investigative and Policy Analyst and one full-time Management Analyst II.
- Personnel also includes standard step and benefit rate adjustments and a total pay scale increase of 2.0% for non-collectively bargained City employees.
- Non-personnel decreases due to a transfer to personnel to fund the new positions.



#### CITY OF ALEXANDRIA, VIRGINIA

## Office of the Independent Policing Auditor



#### DEPARTMENT CHANGES TO CITY SERVICES

Adjustments	FTE	Amount
TOTAL FY 2024 APPROVED ALL FUNDS BUDGET	1.0	\$578,440
<b>All Programs</b> The FY 2025 budget includes the addition of one full-time Investigative and Policy Analyst and one full- time Management Analyst II funded by a transfer from non-personnel funds previously budgeted as a contingency to be reprogrammed by the Independent Policing Auditor.	2.00	\$0
All Programs Current services adjustments reflect the change in cost of continuing the current level of service into the next fiscal year, including regular increases and/or decreases in salaries & benefits, contracts, and materials. Personnel increases include a total pay scale increase of 2.0% for non-collectively bargained City employees.	0.00	\$75,178
TOTAL FY 2025 PROPOSED ALL FUNDS BUDGET	3.00	\$653,618



The City's Information Technology Services (ITS) department is responsible for the centralized operation of the City's information technology services, support, and IT infrastructure. The ITS department is organized to provide a flexible, efficient and effective structure to manage information technology operations and investments to support the City's strategic goals, business processes and enterprise-wide information needs.

#### **Department Contact Info**

703.746.3001

www.alexandriava.gov/technology/

#### **Department Head**

Vanetta Pledger



#### **EXPENDITURE SUMMARY**

	FY 2023	FY 2024	FY 2025	\$ Change	% Change
	Actual	Approved	Proposed	2024 - 2025	2024 - 2025
Expenditures By Character					
Personnel	\$8,544,894	\$10,296,935	\$10,518,821	\$221,886	2.2%
Non-Personnel	\$7,827,389	\$5,568,381	\$6,815,276	\$1,246,895	22.4%
Total	\$16,372,283	\$15,865,316	\$17,334,097	\$1,468,781	9.3%
Expenditures by Fund					
General Fund	\$15,706,532	\$15,300,125	\$16,732,078	\$1,431,953	9.4%
Other Special Revenue	\$487,503	\$565,191	\$602,019	\$36,828	6.5%
American Rescue Plan	\$178,248	\$0	\$0	\$0	0.0%
Total	\$16,372,283	\$15,865,316	\$17,334,097	\$1,468,781	9.3%
Total Department FTEs	77.00	79.00	79.00	-	0.0%

### FISCAL YEAR HIGHLIGHTS

- Increases in personnel expenditures are driven by standard step and benefit rate adjustments and a total pay scale increase of 2.0% for non-collectively bargained City employees. These increases are partially offset by an increased City-wide vacancy savings factor for FY 2025.
- Non-personnel increases are driven by increased licensing costs for software provided to other City departments, as well as rent increases at non-City owned facilities. Non-personnel expenses are further increased by additional funding provided for contracted cybersecurity services and technical support for the City's body-worn cameras program.



#### DEPARTMENT CHANGES TO CITY SERVICES

Adjustments	FTE	Amount
TOTAL FY 2024 APPROVED ALL FUNDS BUDGET	79.00	\$15,865,316
All Programs		
Current services adjustments reflect the change in cost of continuing the current level of service into the next fiscal year, including regular increases and/or decreases in salaries & benefits, contracts, and rent at non-City office locations. Personnel increases include a total pay scale increase of 2.0% for non-collectively bargained City employees, which is offset by the application of an increased City-wide vacancy savings factor for FY 2025, and the implementation of previously approved collective bargaining agreements for employees within those groups. Current service adjustments for FY 2025 also include additional funding for software licensing, as both the number and costs of necessary licenses has increased. These funds are programmed to the ITS budget, but are designated as internal service costs for services provided to other departments.	0.00	\$1,127,112
Security Cybersecurity Services — The budget provides funding for cybersecurity enhancements to the City's technology environment.	0.00	\$250,000
Security Library Cybersecurity — The FY 2025 budget includes additional funding for cybersecurity improvements to be managed by ITS on behalf of the Alexandria Library.	0.00	\$80,000
<b>IT Project Management</b> Body-worn Camera (BWC) program — One-time funding is added for an IT contractor to support technology services related to the BWC program. The funding is allocated to the ITS budget to be centrally managed on behalf of the Circuit Court.	0.00	\$97,290
All Programs Software Reduction — The budget eliminates funding for end-of-life software. Impacted software is due to be replaced or decommissioned by the end of FY 2024, with no loss of functionality for users.	0.00	(\$85,621)
TOTAL FY 2025 PROPOSED ALL FUNDS BUDGET	79.00	\$17,334,097

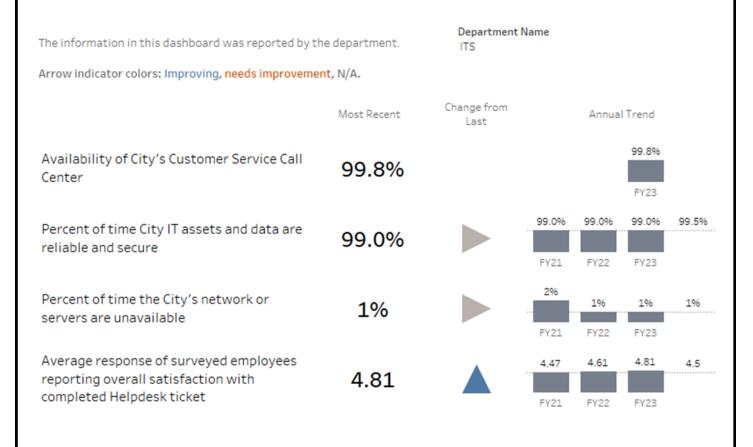
#### PERFORMANCE INDICATORS

Indicators in the City Council Priorities this Department contributes to:

• Annual improvement in resident perception of opportunities to participate in community matters.

#### **Performance Indicators:**

All data is reported by the department. Blue arrows indicate improvement, orange arrows indicate a need for improvement, gray arrows are neutral, and N/A does not indicate a trend. The dashed line is the target selected by the department.





Service	Description
CAD System Infrastructure Support	Assist DECC in supporting the Computer Aided Dispatch (CAD) system environment.
City Website Management	Management of City public website technology. Management of City intranet website technology.
Data Center Operations	Monitor and maintain two City data centers.
Data Storage Implementation, Operation, and Administration	Install, operate and maintain the data storage system that houses the City's data.
Enterprise Infrastructure	Software licenses utilized by the majority of City staff-Microsoft Enterprise Agreement - Office 365, Server software, Database software. Maintenance agreements on IT devices utilized by the majority of City staff, maintenance for storage arrays, switches, internet circuits, desktop maintenance.
Firewall Implementation, Operation, and Administration	Maintain the operation of incoming and outgoing network communications across the city.
Internet Access Administration	Maintain and manage the Internet routers so that staff and guests have access to the Internet
Research and Development Services	Evaluate industry trends that could be used to increase or improve current operations.
Server Implementation, Operation, and Administration	Install and maintain Windows Operating System environment on over 430 Servers across the enterprise
Switching and Routing Implementation, Operation, and Administration	Install and maintain networking equipment to support connectivity between City locations.
Telecommunications Services	Install, maintain, backup, configure, and operate the City's enterprise telecommunications program.
Application Integration	Integration GIS data and capabilities with 7 major enterprise applications.
Business Continuity and Data Retention	Maintain City's data backup services.
Cloud Architect Services	Provision and configuration for technology services in the Cloud.
Communications	Support for a wide-range of departmental communications
Demographic Data Development	Development and distribution of demographic data.
Department-specific Application Support	Provisioning and management for department-specific applications.

## city of Alexandria, Virginia Information Technology Services



Service	Description
Document Management System Technical Support Services	This service performs ongoing system administration and provides general support for two commercial-off-the-shelf (COTS) document management software packages which control the storage and retrieval of electronic documents and hardcopy archived records.
End-Users Support Services	Provides technical support services for hardware, Microsoft productivity software, and line-of-business applications.
Enterprise Desktop Management	Provides solutions for the management and deployment of City computing devices.
Financial Support and Management	Management of department finances, budgeting, procurement, and capital program allocations.
GIS Data & Program Management	Development and management of 15 GIS web-based viewers. Management of 20 GIS databases and 150 GIS data services. Management of spatial data collection tools and services Management of 300+ Geographic Information System (GIS) feature data layers and associated processes Desktop GIS application and licensing support for 100+ users. Pictometry aerial imagery capture for parcel review. Portal for the public to search and download 44 layers of GIS data.
Information Security	Manage Antivirus and Malware Manage Intrusion Detections Resources Manage and Perform Vulnerability and Penetration Testing Respond to Active Security Incidents Technical Consulting to City Departments Training Cyber Security Awareness Training Technology System Architecture Review Review of Emerging Threats Perform and Review Systems Patching Enterprise Policies and Procedures Management Software Maintenance Utilized by the Enterprise Maintenance on IT Devices Utilized by the Enterprise
IT Project Management Services	This service assists departments with technology projects, focusing on planning and organizing a project and its resources by executing project management practices throughout the project (or product) life cycle on behalf of the department.
IT Strategy and Governance	IT governance and strategy, organizational design, financial management, innovation, service management, partner with external and internal stakeholders.

## city of Alexandria, Virginia Information Technology Services



Service	Description
Leadership and Staff Management	People Management: Attract, select, engage, lead, manage, coach, train, and develop staff.
Microsoft Office 365 Administration	Programming services to support email communications.
Mobile Workforce Services	Provides strategy, design, implementation, and review of the City's security, infrastructure, applications, and endpoints to support the City's next generation mobile technology.
NCRNet Connectivity	Provide capability to connect to the NCRNet for regional government use.
Remote Access Implementation, Operation, and Administration	Maintain and administer the remote access environment.
Asset Maintenance Mgmt. System Technical Support Services	This service performs ongoing system administration and provides general support for the commercial-off-the-shelf (COTS) asset maintenance management software package.
Billing and Accounts Receivable System Technical Support Services	This service performs ongoing system administration and provides general support for the commercial-off-the-shelf (COTS) billing and accounts receivable software package.
Budget System Technical Support Services	This service performs ongoing system administration and provides general support for the commercial-off-the-shelf budgeting package and ancillary custom developed applications utilized for budget submission and tracking.
Microsoft Office 365 Administration	Programming services to support email communications.
Mobile Workforce Services	Provides strategy, design, implementation, and review of the City's security, infrastructure, applications, and endpoints to support the City's next generation mobile technology.
NCRNet Connectivity	Provide capability to connect to the NCRNet for regional government use.
Remote Access Implementation, Operation, and Administration	Maintain and administer the remote access environment.
Asset Maintenance Mgmt. System Technical Support Services	This service performs ongoing system administration and provides general support for the commercial-off-the-shelf (COTS) asset maintenance management software package.
Billing and Accounts Receivable System Technical Support Services	This service performs ongoing system administration and provides general support for the commercial-off-the-shelf (COTS) billing and accounts receivable software package.
Budget System Technical Support Services	This service performs ongoing system administration and provides general support for the commercial-off-the-shelf budgeting package and ancillary custom developed applications utilized for budget submission and tracking.

### city of Alexandria, Virginia Information Technology Services



Service	Description
Business Intelligence Platform Support	Support for development of the Citywide business intelligence platform.
Business Tax and License System Technical Support Services	This service performs ongoing system administration and provides general support for the commercial-off-the-shelf (COTS) business tax and license software package.
CRM / Call Center System Technical Support Services	This service performs ongoing system administration, software development, and provides general support for the custom-developed citizen resource management (CRM) software application and our web based citizen engagement / civic issue tracking software, Call.Click.Connect.
Database Hosting Services	This service maintains databases hosted on City servers for City agencies that acquire commercial-off-the-shelf (COTS) packages that are maintained exclusively by the vendor as part of the acquisition. In these cases, ITS performs a small subset of the normal database maintenance.
Digital Business Process Services	Assist with the development, realignment, and structure of end-to-end digital business processes.
Facilities Management	Management of department finances, budgeting, procurement, and capital program allocations.
Financial Processing	Assist with running daily and nightly production jobs for the support of Financial System applications, primarily Personal Property.
General Ledger, Accounts Payable, and Fixed Asset System Technical Support Services	This service performs ongoing system administration and provides general support for the commercial-off-the-shelf ERP package utilized for financial accounting functionality.
HR Support and Timekeeping Management	Support for all HR functions including timekeeping, leave administration, staff development assistance and support for the recruitment process within the department
Human Resources System Technical Support Services	This service performs ongoing system administration and provides general support for the commercial-off-the-shelf (COTS) Enterprise Resource Planning (ERP) package utilized for human resources management functionality.
Payroll System Technical Support Services	This service performs ongoing system administration and provides general support for two commercial-off-the-shelf (COTS) packages utilized for payroll and time and attendance functionality.
Permitting System Technical Support Services	This service performs ongoing system administration and provides general support for the commercial-off-the-shelf (COTS) permitting software package.
Personal Property Tax System Technical Support Services	This service performs ongoing system administration, software development, and provides general support for the custom developed vehicle personal property tax software application.
Purchasing System Technical Support Services	This service performs ongoing system administration and provides general support for the commercial-off-the-shelf Purchasing package utilized for procurement.



Service	Description
Real Estate Assessment System Technical Support Services	This service performs ongoing system administration and provides general support for the commercial-off-the-shelf (COTS) real estate mass assessment software package.
Recreation Center Mgmt. System Technical Support Services	This service performs ongoing system administration and provides general support for the commercial-off-the-shelf recreation center management software package.
Service Desk System Management	Provides for support and maintenance of the City's incident and request management system. This system allows for the appropriate routing and resolution of IT tickets.
Software Acquisition Services	This service assists departments in the selection of appropriate commercial-off-the-shelf software packages.
Wireless Infrastructure Implementation, Operation, and Administration	Provide wireless services to City employees and guests.
Asset Management	Supports life cycle management and strategic decision making for the City's desktop computing environment.
Custom IT Application Development Services	This service creates custom developed applications for departments with unique or specialized requirements.
Database Maintenance Services	This service performs database maintenance tasks for departmental application databases. Nearly every City software package has a backend database that must be periodically serviced to ensure maximum availability and adequate capacity.
Point of Sale / Collections Mgmt. System Technical Support Services	This service performs ongoing system administration and provides general support for the software packages utilized by the Office of Historic Alexandria; a commercial-off-the-shelf point of sale system, commercial-off-the-shelf museum collections software and ancillary custom developed applications utilized for collections management.
Printer Maintenance	Provides for the maintenance of the City's network printer inventory.
SharePoint Online Services	SharePoint Online is a hosted service that allows staff to access documents, sites and work collaboratively with colleagues.
Software Installation and Configuration Services	This service performs installation and configuration of commercial-off-the-shelf (COTS) software packages.



#### PROGRAM LEVEL SUMMARY

	FY 2023	FY 2024	FY 2025	\$ Change	% Change
Program	Actual	Approved	Proposed	3 Change 2024 - 2025	% Change 2024 - 2025
Leadership & Management	\$2,524,974	\$1,966,960	\$2,508,805	\$541,845	27.5%
Applications	\$2,042,692	\$2,160,862	\$2,192,937	\$32,075	1.5%
Communications Support	\$1,319,820	\$1,168,286	\$1,218,240	\$49,954	4.3%
Customer Service	\$2,338,560	\$1,730,074	\$2,395,122	\$665,048	38.4%
Enterprise Business Systems Support	\$2,230,595	\$2,777,239	\$2,488,756	(\$288,483)	-10.4%
IT Project Management	\$970,694	\$1,291,749	\$1,227,353	(\$64,396)	-5.0%
Network Operations	\$3,852,048	\$3,734,561	\$3,984,723	\$250,162	6.7%
Security	\$1,092,900	\$1,035,585	\$1,318,161	\$282,576	27.3%
Total Expenditures (All Funds)	\$16,372,283	\$15,865,316	\$17,334,097	\$1,468,781	9.3%

 The Customer Service, Leadership & Management, Network Operations and Security programs increase as a result of additional funding for software licenses and contracted technical support.

• Other program-level changes are a result of regular step increases and benefit rate changes, and a City-wide pay-scale increase of 2.0% for non-collectively bargained employees. These increases are partially offset by an increased City-wide vacancy savings factor based on turnover.



#### PROGRAM LEVEL SUMMARY

	FY 2023	FY 2024	FY 2025	\$ Change	% Change
Program	Actual	Approved	Proposed	2024 - 2025	2024 - 2025
Leadership & Management	9.00	9.00	9.00	0.00	0.0%
Applications	12.00	12.00	12.00	0.00	0.0%
Communications Support	7.00	7.00	7.00	0.00	0.0%
Customer Service	12.00	12.00	12.00	0.00	0.0%
Enterprise Business Systems Support	16.00	16.00	16.00	0.00	0.0%
IT Project Management	6.00	8.00	8.00	0.00	0.0%
Network Operations	11.00	11.00	11.00	0.00	0.0%
Security	4.00	4.00	4.00	0.00	0.0%
Total FTEs	77.00	79.00	79.00	-	0.0%

• Staffing levels remain the same from FY 2024 for all program areas.



#### LEADERSHIP & MANAGEMENT

**Program Description:** This program provides technology investment management, sound leadership, and overall IT service delivery.

	FY 2023	FY 2024	FY 2025	\$ Change	% Change
Expenditures by Character	Actual	Approved	Proposed	2024 - 2025	2024 - 2025
Personnel	\$977,419	\$1,083,409	\$1,174,528	\$91,119	8.4%
Non-Personnel	\$1,547,555	\$883,551	\$1,334,277	\$450,726	51.0%
Total Program Expenditures (All Funds)	\$2,524,974	\$1,966,960	\$2,508,805	\$541,845	27.5%
Total Program FTEs	9.00	9.00	9.00	0.00	0.0%

#### **APPLICATIONS**

**Program Description:** This program supports the geographic information system (GIS), web technologies, and data analytics for the enterprise.

	FY 2023	FY 2024	FY 2025	\$ Change	% Change
Expenditures by Character	Actual	Approved	Proposed	2024 - 2025	2024 - 2025
Personnel	\$1,415,285	\$1,648,200	\$1,693,896	\$45,696	2.8%
Non-Personnel	\$627,407	\$512,662	\$499,041	(\$13,621)	-2.7%
Total Program Expenditures (All Funds)	\$2,042,692	\$2,160,862	\$2,192,937	\$32,075	1.5%
Total Program FTEs	12.00	12.00	12.00	0.00	0.0%

# Information Technology Services



## COMMUNICATION SUPPORT

Program Description: This program provides telecommunication services.

Expenditures by Character	FY 2023 Actual	FY 2024 Approved	FY 2025 Proposed	\$ Change 2024 - 2025	% Change 2024 - 2025
Personnel	\$673,263	\$660,173	\$699,627	\$39,454	6.0%
Non-Personnel	\$646,557	\$508,113	\$518,613	\$10,500	2.1%
Total Program Expenditures (All Funds)	\$1,319,820	\$1,168,286	\$1,218,240	\$49,954	4.3%
Total Program FTEs	7.00	7.00	7.00	0.00	0.0%

## **CUSTOMER SERVICE**

**Program Description:** This program provides the efficient delivery of agreed services and solutions to maintain business operations and customer satisfaction.

	FY 2023	FY 2024	FY 2025	\$ Change	% Change
Expenditures by Character	Actual	Approved	Proposed	2024 - 2025	2024 - 2025
Personnel	\$1,283,167	\$1,329,575	\$1,692,623	\$363,048	27.3%
Non-Personnel	\$1,055,393	\$400,499	\$702,499	\$302,000	75.4%
Total Program Expenditures (All Funds)	\$2,338,560	\$1,730,074	\$2,395,122	\$665,048	38.4%
Total Program FTEs	12.00	12.00	12.00	0.00	0.0%

# Information Technology Services



#### ENTERPRISE BUSINESS SYSTEMS SUPPORT

**Program Description:** This program provides enterprise software lifecycle management to include databases and custom application development.

	FY 2023	FY 2024	FY 2025	\$ Change	% Change
Expenditures by Character	Actual	Approved	Proposed	2024 - 2025	2024 - 2025
Personnel	\$1,759,994	\$2,338,062	\$2,049,579	(\$288,483)	-12.3%
Non-Personnel	\$470,601	\$439,177	\$439,177	\$0	0.0%
Total Program Expenditures (All Funds)	\$2,230,595	\$2,777,239	\$2,488,756	(\$288,483)	-10.4%
Total Program FTEs	16.00	16.00	16.00	0.00	0.0%

## IT PROJECT MANAGEMENT

**Program Description:** This program provides technology project and portfolio management, business analysis, and project governance services.

	FY 2023	FY 2024	FY 2025	\$ Change	% Change
Expenditures by Character	Actual	Approved	Proposed	2024 - 2025	2024 - 2025
Personnel	\$798,111	\$1,056,646	\$894,960	(\$161,686)	-15.3%
Non-Personnel	\$172,583	\$235,103	\$332,393	\$97,290	41.4%
Total Program Expenditures (All Funds)	\$970,694	\$1,291,749	\$1,227,353	(\$64,396)	-5.0%
Total Program FTEs	6.00	8.00	8.00	0.00	0.0%

# Information Technology Services



#### **NETWORK OPERATIONS**

**Program Description:** This program services offerings includes institutional network, collaboration technologies, and enterprise infrastructure management support.

	FY 2023	FY 2024	FY 2025	\$ Change	% Change
Expenditures by Character	Actual	Approved	Proposed	2024 - 2025	2024 - 2025
Personnel	\$1,178,857	\$1,560,913	\$1,676,075	\$115,162	7.4%
Non-Personnel	\$2,673,191	\$2,173,648	\$2,308,648	\$135,000	6.2%
Total Program Expenditures (All Funds)	\$3,852,048	\$3,734,561	\$3,984,723	\$250,162	6.7%
Total Program FTEs	11.00	11.00	11.00	0.00	0.0%

## SECURITY

**Program Description:** This program develops and implements security policies, standards, guidelines, and procedures to keep data protected across the enterprise.

	FY 2023	FY 2024	FY 2025	\$ Change	% Change
Expenditures by Character	Actual	Approved	Proposed	2024 - 2025	2024 - 2025
Personnel	\$458,798	\$619,957	\$637,533	\$17,576	2.8%
Non-Personnel	\$634,102	\$415,628	\$680,628	\$265,000	63.8%
Total Program Expenditures (All Funds)	\$1,092,900	\$1,035,585	\$1,318,161	\$282,576	27.3%
Total Program FTEs	4.00	4.00	4.00	0.00	0.0%

# Office of Internal Audit



The Office of Internal Audit provides the City Manager and department executive management team with risk-based, independent, and objective reporting designed to increase the security and operational effectiveness of the City of Alexandria. Key responsibilities of the office include:

- Assessing compliance of key areas of City operations;
- Assessing effectiveness of internal controls;
- Supporting the City's fraud response and prevention efforts;
- Executing planned and ad-hoc audits, reviews, inspections, and other engagements designed to ensure that the areas deemed to be of high risk have been mitigated;
- Administering the City's Ethics and Fraud Hotline.

#### **Department Contact Info**

703.746.4742

www.alexandriava.gov/internalaudit

#### Department Head

Robert Snyder

# Office of Internal Audit



#### **EXPENDITURE SUMMARY**

	FY 2023	FY 2024	FY 2025	\$ Change	% Change
	Actual	Approved	Proposed	2024 - 2025	2024 - 2025
Expenditures By Character					
Personnel	384,524	395,337	422,364	\$27,027	6.8%
Non-Personnel	32,395	40,455	45,536	\$5,081	12.6%
Total	\$416,919	\$435,792	\$467,900	\$32,108	7.4%
Expenditures by Fund					
General Fund	416,919	435,792	467,900	\$32,108	7.4%
Total	\$416,919	\$435,792	\$467,900	\$32,108	7.4%
Total Department FTEs	3.00	3.00	3.00	0.00	0.0%

## FISCAL YEAR HIGHLIGHTS

- Personnel expenditure increases are driven by standard step and benefit rate adjustments and a total pay scale increase of 2.0% for non-collectively bargained City employees.
- Non-personnel increases are due to lease rate adjustments for Tavern Square.

## CITY OF ALEXANDRIA, VIRGINIA Office of Internal Audit



#### DEPARTMENT CHANGES TO CITY SERVICES

Adjustments	FTE	Amount
TOTAL FY 2024 APPROVED ALL FUNDS BUDGET	3.00	\$435,792
All Programs Current services adjustments reflect the change in cost of continuing the current level of service into the next fiscal year, including regular increases and/or decreases in salaries & benefits, contracts, materials. Personnel increases include a total pay scale increase of 2.0% for non-collectively bargained City employees, which is partially offset by an increased City-wide vacancy savings factor for FY 2025. Current services adjustments also include an increase in lease rates for Tavern Square.	0.00	\$36,708
<b>Office of Internal Audit</b> Reduction in software and subscriptions, identified through historical spending trends. This represents a department efficiency savings.	0.00	(\$4,600)
TOTAL FY 2025 PROPOSED ALL FUNDS BUDGET	3.00	\$467,900

# Office of Internal Audit

# CLASS CALL

### PERFORMANCE INDICATORS

#### Indicators in the City Council Priorities for this Department contributes to:

• Annual improvement in resident perception of Alexandria government's transparency to the public.

#### **Department Key Indicators**

All data is reported by the department. Blue arrows indicate improvement, red arrows indicate a need for improvement, gray arrows are neutral, and N/A does not indicate a trend. The dashed line is the target selected by the department.

	Most Recent	Change from Last		Annua	l Trend	
Total audits completed per year	27		25	28	27	25
		•	FY21	FY22	FY23	
Total recommendations proposed per year	73		58	39	73	
			FY21	FY22	FY23	
Number of recommendations completed	59		34	27	59	
within 45 days			FY21	FY22	FY23	
Percent of recommendations completed	81%		59%	69%	81%	
within 45 days	CT/0		FY21	FY22	FY23	

## CITY OF ALEXANDRIA, VIRGINIA Office of Internal Audit



#### SERVICES PROVIDED BY DEPARTMENT

Service	Description
Audits	Observe program conditions, analyze and evaluate the operational effectiveness of City and/or State financial management programs, formulate corrective actions for rectifying observed deficiencies, and make written recommendations to the responsible operating officials. Office of Internal Audit staff also supports City departments that are undergoing Federal and State monitoring visits and financial audits.
Government Ethics, Fraud, and Waste Resolution	Administers the City's Ethics and Fraud Hotline. The purpose of the hotline is to provide a confidential method for employees, residents, and contractors to relay information concerning fraud, waste, abuse, or ethical misconduct to the City.

# Office of Management and Budget



The Office of Management & Budget (OMB) prepares the annual operating budget, the capital improvement program, and performs on-going fiscal and management analyses of City programs while conducting research and analysis in such areas as improving operational efficiency and cost effectiveness, performance measures, and organizational structure and processes.

#### **Department Contact Info**

703.746.3737

http://www.alexandriava.gov/Budget

#### **Department Head**

Morgan Routt

# Office of Management and Budget



#### **EXPENDITURE SUMMARY**

	FY 2023	FY 2024	FY 2025	\$ Change	% Change
	Actual	Approved	Proposed	2024 - 2025	2024 - 2025
Expenditures By Character					
Personnel	\$1,346,128	\$1,517,662	\$1,596,977	\$79,315	5.2%
Non-Personnel	\$113,187	\$137,396	\$137 <i>,</i> 396	\$0	0.0%
Total	\$1,459,315	\$1,655,058	\$1,734,373	\$79,315	4.8%
Expenditures by Fund					
General Fund	\$1,459,315	\$1,655,058	\$1,734,373	\$79,315	4.8%
Total	\$1,459,315	\$1,655,058	\$1,734,373	\$79,315	4.8%
Total Department FTEs	12.00	12.00	12.00	0.00	0.0%

## FISCAL YEAR HIGHLIGHTS

• Personnel expenditures increases are driven by standard step and benefit rate adjustments and a total pay scale increase of 2.0% for non-collectively bargained City employees. These personnel expenditures increases are partially offset by an increased City-wide vacancy savings factor for FY 2025 and a reduction in the budget for part-time temporary staffing.

## CITY OF ALEXANDRIA, VIRGINIA Office of Management and Budget



#### DEPARTMENT CHANGES TO CITY SERVICES

Adjustments	FTE	Amount
TOTAL FY 2024 APPROVED ALL FUNDS BUDGET	12.0	\$1,655,058
All Programs		
Current services adjustments reflect the change in cost of continuing the current level of service into the next fiscal year, including regular increases and/or decreases in salaries & benefits, contracts, and materials. Personnel increases include a total pay scale increase of 2.0% for non-collectively bargained City employees, which is offset by the application of an increased City-wide vacancy savings factor for FY 2025, and the implementation of previously approved collective bargaining agreements for employees within those groups	0.00	\$95,866
Office of Management and Budget		
A reduction in part-time temporary staffing identified based on historical spending is included in the	0.00	(\$16,551)
budget. This represents a department efficiency savings.		
TOTAL FY 2025 PROPOSED ALL FUNDS BUDGET	12.0	\$1,734,373

# Office of Management and Budget

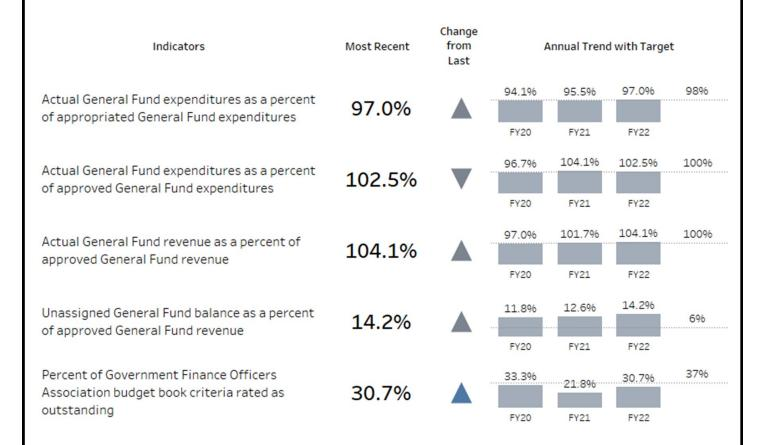
#### **PERFORMANCE INDICATORS**

#### Indicators in the City Council Priorities this Department contributes to:

Annual improvement in resident perception of Alexandria government's transparency to the public

#### **Department Key Indicators**

All data is reported by the department. Blue arrows indicate improvement, red arrows indicate a need for improvement, gray arrows are neutral, and N/A does not indicate a trend. The dashed line is the target selected by the department.



## CITY OF ALEXANDRIA, VIRGINIA Office of Management and Budget



#### SERVICES PROVIDED BY DEPARTMENT

Service	Description
Budget Development and Evaluation	Lead the process to develop, review and submit an annual operating budget to City Council for the purpose of developing a responsible and responsive annual funding and service plan for the City government. This includes a review of department budget submissions, statement of policy and service impacts on new and/or reduced services, preparing and maintaining the 5-year financial planning model, and preparing materials for City Council budget work sessions, employee engagement forums, Alexandria's Budget & Fiscal Affairs Advisory Committee (BFAAC), and public hearings.
Budget Implementation & Monitoring	Provide guidance and routine reviews of department budgets to ensure spending aligns with the available resources and anticipated department deliverables in a given year for the purpose of spending City dollars consistently with approved plans, goals and funding levels. This includes, but is not limited to, reviewing budget transfers and preparing year- end projections.
CIP Budget Development and Evaluation	Lead the process to develop, review and submit a 10 year capital budget to City Council for the purpose of developing a responsible and responsive annual funding and service plan for the City government. This includes a review of department budget submissions, prepare and maintain multiple iterations of the debt model, and preparing materials for City Council budget work sessions, employee engagement forums, BFAAC, and public hearings.
CIP Budget Implementation & Monitoring	Provide guidance and routine reviews of department budgets to ensure spending aligns with the available resources and anticipated department deliverables in a given year for the purpose of spending City dollars consistently with approved plans, goals and funding levels. This includes, but is not limited to, reviewing CIP invoices, managing the monthly capital allocation process, preparing CIP quarterly status reports, and preparing year- end projections.
Research and Analysis	Perform special research and analysis projects as requested from various sources including the City Council, City Manager, BFAAC and Budget Director for the purpose of addressing emerging budget issues and improving City efficiency and effectiveness.



The Non-Departmental budget encompasses expenditures and initiatives that are not specifically related to any department or have Citywide impacts. These expenditures include:

- Debt Service
- Cash Capital
- City Memberships
- Insurance
- Employee Compensation Related Items
- Other Operating Expenditures
- Response to Emergencies
- Contingent Reserves
  - Inova Alexandria Hospital Appropriation (\$490,575)
  - Childcare services at select Council, board, committee, and commission events (\$50,000)
  - Central coordinator for Immigrant Affairs/Refugee Resettlement (\$110,000)
  - City Council compensation funding (\$125,000)
  - Clean Team pilot project (\$300,000)



#### **REVENUE & EXPENDITURE SUMMARY**

	FY 2023 Actual	FY 2024	FY 2025 Droposod	\$ Change 2024 - 2025	% Change 2024 - 2025
Expenditures by Type	Actual	Approved	Proposed	2024 - 2025	2024 - 2025
Capital Improvement Program Related Expenses					
General Obligation Debt Service: WMATA	\$956,804	\$922,974	\$888,487	(\$34,487)	-3.7%
General Obligation Debt Service: General City (excl. ACPS)	\$37,501,607	\$45,633,481	\$48,494,392	\$2,860,911	6.3%
Northern Virginia Transportation District Debt Service	\$256,070	\$256,070	\$256,070	\$0	0.0%
General Obligation Debt Service: Potomac Yard Metrorail Station	\$6,527,425	\$10,447,267	\$10,302,656	(\$144,611)	-1.4%
Transfer to Capital Projects (CIP Cash Capital)	\$64,375,617	\$34,898,081	\$20,282,775	(\$14,615,306)	-41.9%
City Memberships	\$434,023	\$453,216	\$475,240	\$22,024	4.9%
Insurance	\$7,028,040	\$4,579,000	\$4,579,000	\$0	0.0%
Employee Compensation	\$2,799,655	\$2,839,673	\$1,570,000	(\$1,269,673)	-44.7%
Other Operating Expenditures	\$10,734,126	\$320,103	\$195,103	(\$125,000)	-39.0%
Contingent Reserves	\$0	\$2,108,204	\$1,075,575	(\$1,032,629)	-49.0%
Response to Snow & Ice Emergencies	\$148,010	\$860,100	\$860,100	\$0	0.0%
Fund Grants & Donations	\$0	\$1,000,000	\$1,000,000	\$0	0.0%
Total	\$130,761,377	\$104,318,169	\$89,979,398	(\$14,338,771)	-13.7%
Expenditures by Fund					
General Fund	\$119,438,379	\$92,734,902	\$78,376,742	(\$14,358,160)	-15.5%
Non-Fiscal Year Grants	4,329,248	\$0	\$0	\$0	N/A
Fiscal Year Grants	\$0	\$1,000,000	\$1,000,000	\$0	0.0%
Donations	\$0	\$0	\$0	\$0	N/A
Other Special Revenue	\$6,993,751	\$10,583,267	\$10,602,656	\$19,389	0.2%
DASH	\$0	\$0	\$0	\$0	N/A
Total	\$130,761,377	\$104,318,169	\$89,979,398	(\$14,338,771)	-13.7%

## FISCAL YEAR HIGHLIGHTS

- The FY 2025 Non-Departmental budget is decreasing \$14,338,771 or 13.7% as compared to the FY 2024 budget. This is largely due to the reduction of the general fund cash capital transfer to \$20,282,774, a decrease of \$14,615,306 or 41.9% from the FY 2024 budget. For FY 2025, this cash capital reduction is offset by the use of \$10.0 million of the Future Capital Improvement Program Funding fund balance assignment.
- The City's share of Alexandria City Public School (ACPS) debt service expense equaling \$45,527,862 has been budgeted separately in the ACPS budget section and is no longer shown in the Non-Departmental budget. In FY 2024, ACPS' share of debt service was \$32,220,940.
- Cash Capital expenditures (which includes both City and ACPS Cash Capital) is decreasing by \$14,615,306 or 41.9% as compared to the FY 2024 budget. To ensure adequate pay-as-you-go cash capital is maintained in the CIP, the FY 2025 capital budget contemplates the use of \$10.0 million of the Future Capital Improvement Program Funding fund balance assignment.
- Contingent Reserves funding is decreasing \$1,032,629 or 49.0% as compared to FY 2024. This reflects the net adjustments of removing one-time contingency funds, and adding new contingency items for FY 2025.



#### **DEBT SERVICE**

	FY 2023	FY 2024	FY 2025
Expenditures by Type	Actual	Approved	Proposed
General Obligation Debt Service: WMATA	\$956,804	\$922,974	\$888,487
General Obligation Debt Service: General City (excluding ACPS)	\$37,501,607	\$45,633,481	\$48,494,392
General Obligation Debt Service: Potomac Yard Metrorail Station	\$6,527,425	\$10,447,267	\$10,302,656
Northern Virginia Transportation District Debt Service	\$256,070	\$256,070	\$256,070
Total Expenditures (All Funds)	\$45,241,906	\$57,259,792	\$59,941,605

The City's share of Alexandria City Public School (ACPS) debt service expense equaling \$45,527,862 has been budgeted separately in the ACPS budget section and is no longer shown in the Non-Departmental budget. In FY 2024, ACPS' share of debt service was \$32,220,940. The Potomac Yard Metrorail Station Fund debt service of \$10,302,656 for FY 2025 will be paid for by tax revenues and developer contributions generated in Potomac Yard.

#### Debt Service

Total debt service (excluding ACPS) increases in FY 2025. Based on staff's analysis of the projected cash flow of existing on-going projects and the planned projects scheduled to begin in FY 2024 and FY 2025, it is anticipated that the City will need to schedule its next bond issuance during FY 2025. The final size and timing of the City's next issuance will need to address both newly appropriated FY 2025 projects, and portions of the deferred borrowing initially planned for FY 2020—FY 2024. Staff will bring a bond authorization ordinance for City Council consideration in conjunction with the FY 2025 Appropriation Ordinance in June 2024 to ensure that projects can proceed, while the City manages cash flow and debt service costs strategically.

Note: There are additional debt service costs to the City's general fund for specific programs in the FY 2025 budget (totaling approximately \$1.1 million), which are budgeted in the Fire Department (\$0.7 million) and the Department of Transportation & Environmental Services (\$0.4 million).

#### **CIP CASH CAPITAL**

Expenditures by Type	FY 2023 Actual	FY 2024 Approved	FY 2025 Proposed
Transfer to Capital Projects (CIP Cash Capital)	\$64,375,617	\$34,898,081	\$20,282,775
Total Expenditures (All Funds)	\$64,375,617	\$34,898,081	\$20,282,775

#### Transfer to Capital Projects (CIP Cash Capital)

The FY 2025 Non-Departmental budget includes \$20,282,774 in General Fund cash capital to be transferred to the CIP to support City and ACPS capital projects. This represents a decrease of \$14,615,306 or 41.9% relative to the FY 2024 budget. To ensure adequate pay-as-you-go cash capital is maintained in the CIP, the FY 2025 capital budget contemplates the use of \$10.0 million of the Future Capital Improvement Program Funding fund balance assignment.

An additional \$2.0 million in cash capital has been budgeted in the Fire Department to support the Heavy Vehicle and Apparatus replacement program, for a total general fund cash capital transfer of \$22,293,175.

The General Fund cash capital transfer of \$22,293,175 represents 2.5% of all General Fund expenditures in the FY 2025 budget.

Note: There are additional cash capital costs to the City for the Stormwater Utility fund, Sanitary Sewer fund, Housing Fund, NVTA 30%, and the Transportation Improvement Program (TIP) in the FY 2025 budget, totaling \$40.7 million.

# COLUMN TO A COLUMNTA A COLUMN TO A COLUMN TO A COLUMNTA COLUMNTA A COLUMNTA A

## **CITY MEMBERSHIPS**

	FY 2023	FY 2024	FY 2025
Expenditures by Type	Actual	Approved	Proposed
City Memberships	\$434,023	\$453,216	\$475,240
Total Expenditures (All Funds)	\$434,023	\$453,216	\$475,240

#### **City Memberships**

The budget for City Memberships increases by \$22,024 in FY 2025, reflecting a marginal increase in membership costs for existing memberships.

- Metropolitan Washington Council of Governments, \$208,882
- Northern Virginia Regional Commission, \$131,458
- Virginia Municipal League, \$49,300
- National League of Cities, \$11,600
- Northern Virginia Transportation Commission, \$47,200
- U.S. Conference of Mayors, \$15,700
- Virginia Institute of Government, \$11,100

#### **INSURANCE**

	FY 2023	FY 2024	FY 2025
Expenditures by Type	Actual	Approved	Proposed
Insurance Charges	\$7,028,040	\$4,579,000	\$4,579,000
Total Expenditures (All Funds)	\$7,028,040	\$4,579,000	\$4,579,000

#### <u>Insurance</u>

In lieu of purchasing insurance for all potential risks, the City is self-insured for some risks. This account provides monies for payment of claims adjustments, the current cost of health insurance for City retirees, and insurance policies held by the City. The total insurance budget will remain flat from FY 2024 levels. This decision is largely driven by prior year changes in the City's funding strategy for Other Post Employment Benefits (OPEB). In previous years, funding was included in Non-Departmental to provide additional funding to support group life insurance and group health insurance plans. These OPEB funds have now reached a maturity level in which their expenses can be addressed by pension fund assets along with contribution rates budgeted as part of departmental personnel budgets. For FY 2025, these additional OPEB contributions have been eliminated from the Non-Departmental budget.

## CITY OF ALEXANDRIA, VIRGINIA

## Non-Departmental



## EMPLOYEE COMPENSATION RELATED ITEMS

Expenditures by Type	FY 2023 Actual	FY 2024 Approved	FY 2025 Proposed
Old Public Safety Pension Plan	\$1,700,000	\$850,000	\$850,000
Employee Wellness Initiative Increase (Work n Well)	\$0	\$400,000	\$400,000
Contingent Funding for Personnel Investments	\$0	\$671,274	\$320,000
Other Employee Compensation Items	\$1,099,655	\$918,399	\$0
Total Expenditures (All Funds)	\$2,799,655	\$2,839,673	\$1,570,000

#### **Employee Compensation Related Items**

The employee compensation portion on Non-Departmental includes a number Citywide employee compensation initiatives, including the following:

- Funding for the closed public safety pension plan (\$850,000);
- Funding to support the Employee Wellness Incentive Program incentive earned by employees (\$400,000).

#### Approved Pay Scale Increase

The Approved FY 2025 budget builds upon the FY 2024 enhancements to compensation approved by City Council, and includes a 2.0% increase to pay scales for non-collectively bargained City employees. This increase ties directly to the Council's priority of making Alexandria an Employer of Choice, by adjusting compensation to better reflect regional market rates.

#### Contingency for Personnel Investments

This funding in Non-Departmental will be used for a number of targeted personnel investments that the City Manager recommends funding, but require further study by staff during the course of FY 2025, as to feasibility, need, and best manner to deliver services, and where best to place positions:

- Public Safety Mental Health Clinician services (\$100,000);
- Joint Cadet Pilot Program (\$100,000); and
- Drug Treatment Court funding (\$120,000).



## OTHER OPERATING EXPENSES

	FY 2023	FY 2024	FY 2025
Expenditures by Type	Actual	Approved	Proposed
Summer Interns	\$0	\$22,939	\$22,939
Vacancy Savings	\$0	\$0	\$0
ARPA Reserve Account	\$4,125,164	\$0	\$0
COVID Response-Related Expenses	\$176,018	\$0	\$0
DCHS Lease Overlap	\$2,384,497	\$0	\$0
Other Expenditures	\$4,048,447	\$297,164	\$172,164
Total Expenditures (All Funds)	\$10,734,126	\$320,103	\$195,103

#### **Other Operating Expenditures**

Other Operating Expenditures includes funding for summer interns and minor adjustments to certain components of miscellaneous operating expenses.

#### CITY OF ALEXANDRIA, VIRGINIA

## Non-Departmental



## **CONTINGENT RESERVES**

Evnondit <del>ures by T</del>		FY 2023 Actual	FY 2024	FY 2025
E <mark>xpenditures by T</mark> Contingent Reserv		\$0	Approved \$2,108,204	Proposed \$1,075,575
Total Expenditure		\$0 \$0	\$2,108,204	\$1,075,575
•	· ·	, -	,,,.	. ,,
Item	Description/Impacts			Amount
TOTAL FY 2024 A	PPROVED ALL FUNDS BUDGET			\$2,108,204
All	Remove \$2,108,204 of one-time fu here in FY 2024 related to RPCA's r program, the housing voucher stuc respective departments.	mental health pilot position, th	he security camera incentive	(\$2,108,204)
Inova Alexandria Hospital Appropriation	This funding represents the deletion Alexandria Hospital for uncompension until staff receive and complete an eligibility, and agree on the approp The FY 2025 budget maintains this will be proposed for release once line related to the impact of Medicaid e	sated care. The funding has be assessment of the impact of priate impact on the City's app funding in Non-Department on nova Alexandria provides serv	een placed in contingent reserves the expansion of Medicaid propriation to Inova going forward. contingent reserves. These funds vice level and financial information	\$490,575
Childcare Services at select Council, board, committee, and commission events	This funding would provide child-m committee, and commission (BCC) determine 2-3 BCCs with greatest r coordinate implementation of child This item was also included as a Co	meetings. Council staff will w need to support an initial prog d-minding services.	gram. Selected BCCs will then	\$50,000
Central coordinator for Immigrant Affairs/Refugee Resettlement	This funding will be used to explore communities with information, res Alexandria's immigrant population program, what the program would of Community and Human Services This item was also included as a Co	ources, and services and addr s. Council encouraged staff to look like, and who is being se s' involvement moving forwar	o consider the purpose of this erved while noting the Department d.	\$110,000
City Council Compensation Funding	This funding may be used for comp with effective Council terms beginn and require that City Council vote t the date of the next general electic compensation increase would be	ning January 1, 2025. City Cou to adopt the compensation in on for the members of City Co	ncil salaries are set by ordinance crease at least four months prior to puncil and the Mayor. This	\$125,000
Clean Team Pilot Program	This plastic bag tax revenue fundin partnership between RCPA and T& solutions within targeted public rea	ES. The program is aimed at d	•	\$300,000

## **RESPONSE TO EMERGENCIES**



Total Expenditures (All Funds)	\$148,010	\$860,100	\$860,100
Response to Snow & Ice Emergencies	\$148,010	\$860,100	\$860,100
Expenditures by Type	FY 2023	FY 2024	FY 2025

#### **Response to Emergencies**

City snow and ice management budgets across City departments are included in the Non-Departmental section of the Operating Budget to allow for quicker monitoring and reporting of costs as well as removing the unpredictability of random snow and ice events from departmental budgets.

#### CITY OF ALEXANDRIA, VIRGINIA Office of Performance Analytics



The Office of Performance Analytics (OPA) is a department focused on producing data-driven solutions and business intelligence to help the organization deliver efficient, effective, and equitable services. OPA is a team of data, analysis, evaluation, research, and process improvement experts available to support continuous improvement for employees, departments, leaders, and decision-makers across the City. The Office provides analytical guidance, data analysis, rigorous surveying, process analysis, program evaluation, data centralization and automation, and more to help the City understand and solve problems. OPA is proud of its objectivity, rigorous methodologies, and ability to collaborate with all stakeholders.

#### **Department Contact Info**

703.746.3729

http://www.alexandriava.gov/Performance

#### Department Head

Greg Useem

# Office of Performance Analytics



#### **EXPENDITURE SUMMARY**

	FY 2023	FY 2024	FY 2025	\$ Change	% Change
	Actual	Approved	Proposed	2024 - 2025	2024 - 2025
Expenditures By Character					
Personnel	\$739,643	\$756,863	\$706,567	(\$50,296)	-6.6%
Non-Personnel	\$94,541	\$181,603	\$195,232	\$13,629	7.5%
Total	\$834,184	\$938,466	\$901,799	(\$36,667)	-3.9%
Expenditures by Fund					
General Fund	\$834,184	\$938,466	\$901,799	(\$36,667)	-3.9%
Total	\$834,184	\$938,466	\$901,799	(\$36,667)	-3.9%
Total Department FTEs	4.00	4.00	5.00	1.00	25.0%

## FISCAL YEAR HIGHLIGHTS

- Personnel expenditure decreases are driven by the reduction in one-time ARPA funding for an over-hire position. Personnel increases include a total pay scale increase of 2.0% for non-collectively bargained City employees.
- Additional personnel changes include costs associated with converting one over-hire position to a permanent full-time employee.
- Non-personnel includes cost associated with adding additional licenses and users for the City's data, dashboard and analytics platform..

## CITY OF ALEXANDRIA, VIRGINIA Office of Performance Analytics



#### DEPARTMENT CHANGES TO CITY SERVICES

Adjustments	FTE	Amount
TOTAL FY 2024 APPROVED ALL FUNDS BUDGET	4.00	\$938,466
<b>All Programs</b> Current services adjustments reflect the change in cost of continuing the current level of service into the next fiscal year, including regular increases and/or decreases in salaries & benefits, contracts, and materials. Personnel increases include a total pay scale increase of 2.0% for non-collectively bargained City employees. A technical adjustment has been made to the FTE totals for FY 2023 and FY 2024 to correct for the inadvertent inclusion of an over-hire position.	0.00	(\$140,305)
<b>Office of Performance Analytics</b> Additional personnel changes include costs associated with converting one over-hire Performance Analyst position to a permanent full-time employee.	1.00	\$113,023
<b>Office of Performance Analytics</b> This reduction serves as a service elimination. The remaining savings resulting from the peak academy reduction is \$24,477. The remaining \$15,092 is retained within the non-personnel budget.	0.00	(\$9,385)
TOTAL FY 2025 PROPOSED ALL FUNDS BUDGET	5.00	\$901,799

# Office of Performance Analytics



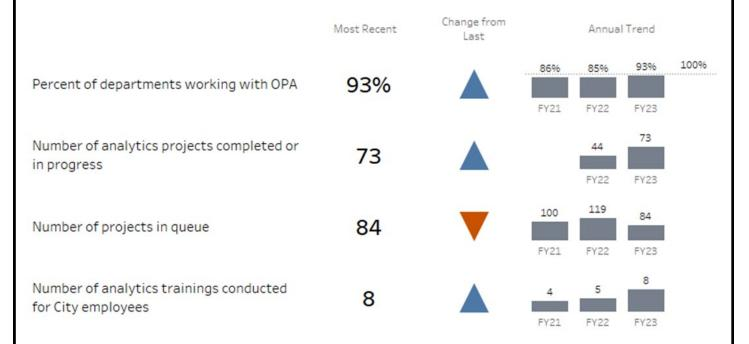
#### PERFORMANCE INDICATORS

#### Indicators in the City Council Priorities this Department contributes to:

- Annual improvement in resident perception of the quality of public information services
- Annual improvement in resident perception of the responsiveness of Alexandria government to resident's requests, questions, and concerns
- Annual improvement in resident perception of Alexandria government's transparency to the public

#### **Department Key Indicators**

All data is reported by the department. Blue arrows indicate improvement, red arrows indicate a need for improvement, gray arrows are neutral, and absence of an arrow indicates no trend. The dashed line is the target selected by the department.



## CITY OF ALEXANDRIA, VIRGINIA Office of Performance Analytics



#### SERVICES PROVIDED BY DEPARTMENT

Service	Description
Performance dashboards	OPA partners with departments to measure their services so that the City can track how well programs are working (business intelligence) and provide transparency of the City's performance to the community. This supports data-driven decisions.
Surveys	Coordinate and conduct rigorous surveys so that decision makers know how the community and employees feel about the services that are delivered. This supports data-driven decisions.
Analysis & evaluation of service delivery performance	OPA collaborates with departments to answer questions, solve problems, and improve the efficiency and effectiveness of services through research, process analysis, evaluation, and data analysis. This supports data-driven decisions.



The Office of Voter Registration and Elections is responsible for conducting accurate, fair and transparent elections in Alexandria in accordance with the Constitution and laws of the United States and the Commonwealth of Virginia, and providing Alexandria voters the opportunity to participate in the electoral process. This includes maintaining an accurate list of registered voters, offering convenient absentee voting opportunities, recruiting and training election officers, preparing ballots and voting equipment, managing polling places, and certifying all election results within the City. The head of this office is the General Registrar who is appointed to her position by the Alexandria Electoral Board.

The office also verifies candidate nominating petitions and ensures that candidates for local office file on-time campaign finance reports and provide full disclosure of the campaign's financial activities to the public.

#### **Department Contact Info**

703.746.4050

www.alexandriava.gov/Elections

#### **Department Head**

Angela Turner



#### **EXPENDITURE SUMMARY**

	FY 2023	FY 2024	FY 2025	\$ Change	% Change
	Actual	Approved	Proposed	2024 - 2025	2024 - 2025
Expenditures By Character					
Personnel	820,028	\$1,138,491	\$1,401,646	\$263,155	23.1%
Non-Personnel	348,099	\$608,637	\$725,253	\$116,616	19.2%
Total	1,168,127	\$1,747,128	\$2,126,899	\$379,771	21.7%
Expenditures by Fund					
General Fund	1,168,127	\$1,747,128	\$2,126,899	\$379,771	21.7%
Total	1,168,127	\$1,747,128	\$2,126,899	\$379,771	21.7%
Total Department FTEs	6.60	6.60	7.60	1.00	15.2%

## FISCAL YEAR HIGHLIGHTS

- Personnel expenditure increases are driven by standard step and benefit rate adjustments and a total pay scale increase of 2.0% for non-collectively bargained City employees. These personnel expenditure increases are partially offset by an increased City-wide vacancy savings factor for FY 2025. In addition to these changes, the Office of Voter Registration's personnel increases include the mid-year addition of a 1.00 FTE Absentee Coordinator, as well as the expected costs of seasonal and overtime staffing associated with the November 2024 Presidential election.
- Non-personnel increases are due to new voting equipment for newly approved voting locations and other one-time costs associated with the November 2024 general election, such as ballot printing.
- In addition to changes in the operating budget, the FY 2025-2034 CIP includes \$1.0M in funding for new voting equipment compliant with new Virginia Department of Election certification requirements.



## DEPARTMENT CHANGES TO CITY SERVICES

Adjustments	FTE	Amount
TOTAL FY 2024 APPROVED ALL FUNDS BUDGET	6.60	\$1,747,128
All Programs Current service adjustments reflect the change in cost of continuing the current level of service into the next fiscal year, including regular increases and/or decreases in salaries & benefits, contracts, and materials. Personnel increases include a total pay scale increase of 2.0% for non-collectively bargained City employees, which is partially offset by an increased City-wide vacancy savings factor for FY 2025. This adjustment also reflects additional expenses associated with an additional FTE for an Absentee Voter Coordinator, approved mid-fiscal year.		\$179,412
<b>Presidential Election</b> The FY 2025 budget provides one-time funding for the November 2024 general elections. This funding ensures adequate staffing at all voting locations (including during early voting), and allows for printing of additional by-mail ballots and other related costs.	0.00	\$167,459
Voting Equipment The FY 2025 budget includes funding to support the newly-established Del Pepper Center and View Alexandria voting precincts. This funding provides for new voting machines and electronic pollbooks.	0.00	\$32,900
TOTAL FY 2025 PROPOSED ALL FUNDS BUDGET	7.60	\$2,126,899

## Office of Voter Registration & Elections PERFORMANCE INDICATORS



## All data is reported by the department. Blue arrows indicate improvement, orange arrows indicate a need for improvement, gray arrows are neutral, and N/A does not indicate a trend. The dashed line is the target selected by the department.

Indicators	Most Recent	Change from Last	Annual Trend with Target			
		•	100%	100%	100%	100%
Percent of polling places that open on-time	100%		FY20	FY21	FY22	
Number of election officers recruited, trained, and placed on election day (including primaries)	//48		650	812	498	
and placed on election day (including primaries)			FY20	FY21	FY22	
Number of voters per election officer in general elections	103		137	131	103	135
elections			FY20	FY21	FY22	
Percent of absentee ballots sent within one day of receiving completed absentee ballot	99.8%		99.8%	99.8%	99.8%	
application			FY20	FY21	FY22	
Number of voter registration transactions (new applications, address changes, cancellations,	55,382		57,178	62,967	55,382	
and denials)	and denials)		FY20	FY21	FY22	
Percent of voter registration transactions completed without error	99.6%		99.2%	99.6%	99.6%	
			FY20	FY21	FY22	
Percent of voter registration transactions	87.8%		73.9%	84.9%	87.8%	
completed online			FY20	FY21	FY22	
Percent of voters who cast their ballot prior to election day (in person/early and by-mail)	43.6%		8.4%	68.3%	43.6%	
			FY20	FY21	FY22	



#### SERVICES PROVIDED BY DEPARTMENT

Service	Description
Elections	Conduct accurate, fair, and transparent elections in Alexandria in accordance with the
Elections	Constitution and laws of the United States and the Commonwealth of Virginia.
Voter Registration	Maintain an accurate list of registered voters in Alexandria so all qualified City residents have
	the opportunity to participate in the electoral process.
Local Candidate Qualifications	Ensure that candidates for office file all the required paperwork and meet qualifications for
	office.
Campaign Finance	Ensure that candidates file on-time campaign finance reports and provide full disclosure of the
	campaign's financial activities to the public.